

Official Volleyball Rules 2015-2016

Published by FIVB in 2014 – www.fivb.org

Design and layout: Samuel Chesaux

Illustrations: © FIVB 2014



OFFICIAL VOLLEYBALL RULES 2015-2016

Approved by the 34th FIVB Congress 2014

To be implemented in all competitions beginning after 1st January 2015



CONTENTS

GA	AME (CHARACTERISTICS	7
PΑ	RT 1:	PHILOSOPHY OF RULES AND REFEREEING	8
PΑ	RT 2	- Section 1: Game	11
CH	IAPTE	R 1: FACILITIES AND EQUIPMENT	12
1	ΡΙ Δ\	/ING AREA	12
•	1.1	DIMENSIONS	
	1.2	PLAYING SURFACE	
	1.3	LINES ON THE COURT	
	1.4	ZONES AND AREAS	
	1.5	TEMPERATURE	
	1.6	LIGHTING	
2		AND POSTS	
	2.1	HEIGHT OF THE NET	
	2.2	STRUCTURE	
	2.3	SIDE BANDS	
	2.4	ANTENNAE	15
	2.5	POSTS	
	2.6	ADDITIONAL EOUIPMENT	
3	BALI	.S	16
	3.1	STANDARDS	16
	3.2	UNIFORMITY OF BALLS	16
	3.3	FIVE-BALL SYSTEM	
CH	IAPTE	R 2: Participants	17
4	TEAI	MS	17
	4.1	TEAM COMPOSITION	17
	4.2	LOCATION OF THE TEAM	17
	4.3	EQUIPMENT	18
	4.4	CHANGE OF EQUIPMENT	18
	4.5	FORBIDDEN OBJECTS	19
5	TEAI	M LEADERS	19
	5.1	CAPTAIN	19
	5.2	COACH	20
	5.3	ASSISTANT COACH	20

CH	IAPTE	R 3: Playing Format	21
6	TO S	CORE A POINT, TO WIN A SET AND THE MATCH	21
	6.1	TO SCORE A POINT	21
	6.2	TO WIN A SET	21
	6.3	TO WIN THE MATCH	22
	6.4	DEFAULT AND INCOMPLETE TEAM	22
7	STRU	JCTURE OF PLAY	22
	7.1	THE TOSS	22
	7.2	OFFICIAL WARM-UP SESSION	22
	7.3	TEAM STARTING LINE-UP	23
	7.4	POSITIONS	24
	7.5	POSITIONAL FAULT	24
	7.6	ROTATION	25
	7.7	ROTATIONAL FAULT	25
CH	IAPTE	R 4: PLAYING ACTIONS	26
8	STAT	ES OF PLAY	26
	8.1	BALL IN PLAY	26
	8.2	BALL OUT OF PLAY	26
	8.3	BALL "IN"	26
	8.4	BALL "OUT"	26
9	PLAY	'ING THE BALL	27
	9.1	TEAM HITS	27
	9.2	CHARACTERISTICS OF THE HIT	27
	9.3	FAULTS IN PLAYING THE BALL	28
10	BALL	. AT THE NET	28
	10.1	BALL CROSSING THE NET	28
	10.2	BALL TOUCHING THE NET	29
	10.3	BALL IN THE NET	29
11	PLAY	ER AT THE NET	29
	11.1	REACHING BEYOND THE NET	29
	11.2	PENETRATION UNDER THE NET	29
	11.3	CONTACT WITH THE NET	30
	11.4	PLAYER'S FAULTS AT THE NET	30
12	SERV	/ICE	30
	12.1	FIRST SERVICE IN A SET	30
	12.2	SERVICE ORDER	31
	12.3	AUTHORIZATION OF THE SERVICE	31
	12.4	EXECUTION OF THE SERVICE	31



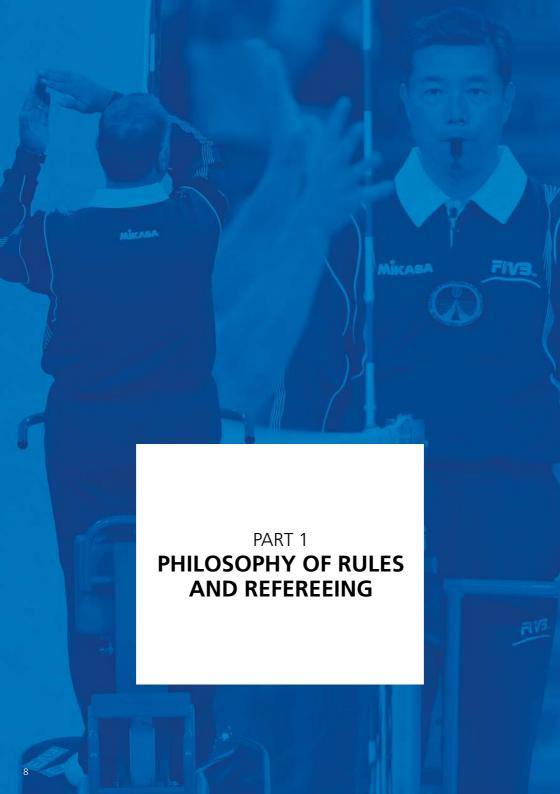
12.5	SCREENING	.31
12.6	FAULTS MADE DURING THE SERVICE	.32
12.7	SERVING FAULTS AND POSITIONAL FAULTS	.32
ATTA	CK HIT	.32
13.1	CHARACTERISTICS OF THE ATTACK HIT	.32
13.2	RESTRICTIONS OF THE ATTACK HIT	.32
13.3	FAULTS OF THE ATTACK HIT	.33
BLOC	K	.33
14.1	BLOCKING	.33
14.2	BLOCK CONTACT	.34
14.3	BLOCKING WITHIN THE OPPONENT'S SPACE	.34
14.4	BLOCK AND TEAM HITS	.34
14.5	BLOCKING THE SERVICE	.34
14.6	BLOCKING FAULTS	.34
APTE	R 5: INTERRUPTIONS, DELAYS AND INTERVALS	35
INTER	RRUPTIONS	.35
15.1	NUMBER OF REGULAR GAME INTERRUPTIONS	.35
15.2	SEQUENCE OF REGULAR GAME INTERRUPTIONS	.35
15.4	TIME-OUTS AND TECHNICAL TIME-OUTS	.36
15.5	SUBSTITUTION	.36
15.6	LIMITATION OF SUBSTITUTIONS	.36
15.7	EXCEPTIONAL SUBSTITUTION	.36
15.8	SUBSTITUTION FOR EXPULSION OR DISQUALIFICATION	.37
15.9	ILLEGAL SUBSTITUTION	.37
15.10	SUBSTITUTION PROCEDURE	.37
15.11	1 IMPROPER REQUESTS	.38
GAM	E DELAYS	.38
16.1	TYPES OF DELAYS	.38
16 2		
10.2	DELAY SANCTIONS	.39
	PTIONAL GAME INTERRUPTIONS	
EXCE		39
EXCE 17.1	PTIONAL GAME INTERRUPTIONS	39 39.
EXCE 17.1 17.2	PTIONAL GAME INTERRUPTIONS	39 39 39
17.1 17.2 17.3	PTIONAL GAME INTERRUPTIONS	.39 .39 .39
17.1 17.2 17.3 INTER	PTIONAL GAME INTERRUPTIONS INJURY/ILLNESS EXTERNAL INTERFERENCE PROLONGED INTERRUPTIONS	.39 .39 .39
	12.6 12.7 ATTA 13.1 13.2 13.3 BLOC 14.1 14.2 14.3 14.4 14.5 15.1 15.2 15.3 15.4 15.5 15.6 15.7 15.8 15.9 15.10 15.11 GAM 16.1	12.5 SCREENING

CHAPTE	R 6: THE LIBERO PLAYER	41
19 THE	LIBERO PLAYER	41
19.1	DESIGNATION OF THE LIBERO	41
19.2	EQUIPMENT	41
19.3	ACTIONS INVOLVING THE LIBERO	41
19.4	RE-DESIGNATION OF A NEW LIBERO	43
19.5	SUMMARY	44
CHAPTE	R 7: PARTICIPANTS' CONDUCT	45
20 REQU	JIREMENTS OF CONDUCT	45
20.1	SPORTSMANLIKE CONDUCT	45
20.2	FAIR PLAY	45
21 MISC	ONDUCT AND ITS SANCTIONS	45
21.1	MINOR MISCONDUCT	45
21.2	MISCONDUCT LEADING TO SANCTIONS	46
21.3	SANCTION SCALE	46
21.4	APPLICATION OF MISCONDUCT SANCTIONS	47
21.5	MISCONDUCT BEFORE AND BETWEEN SETS	47
21.6	SUMMARY OF MISCONDUCT AND CARDS USED	47
PART 2 -	SECTION 2: THE REFEREES, THEIR RESPONSIBILITIES AND OFFICIAL HAND SIGNALS	48
CHAPTE	R 8: REFEREES	49
22 REFE	REEING CORPS AND PROCEDURES	49
22.1	COMPOSITION	49
22.2	PROCEDURES	49
23 1st RI	FEREE	50
23.1	LOCATION	50
23.2	AUTHORITY	50
23.3	RESPONSIBILITIES	51
24 2 nd R	EFEREE	52
24.1	LOCATION	52
24.2		52
2/13	AUTHORITY	
24.5	AUTHORITY	53
25 SCO	RESPONSIBILITIES	53



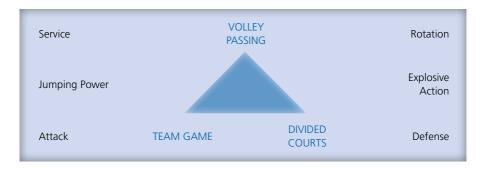
26 A	ASSISTANT SCORER	54
2	6.1 LOCATION	54
2	6.2 RESPONSIBILITIES	54
27 L	INE JUDGES	55
2	7.1 LOCATION	55
2	7.2 RESPONSIBILITIES	56
28 (DFFICIAL SIGNALS	56
2	8.1 REFEREES' HAND SIGNALS	56
2	8.2 LINE JUDGES' FLAG SIGNALS	56
PAR	T 2 - SECTION 3: DIAGRAMS	57
D1a	COMPETITION/CONTROL AREA	58
D1b	THE PLAYING AREA	59
D2	THE PLAYING COURT	60
D3	DESIGN OF THE NET	61
D4	POSITION OF PLAYERS	62
D5a	BALL CROSSING THE VERTICAL PLANE OF THE NET TO THE OPPONENT COURT	63
D5b	BALL CROSSING THE VERTICAL PLANE TO THE OPPONENT FREE ZONE	64
D6	COLLECTIVE SCREEN	65
D7	COMPLETED BLOCK	65
D8	BACK ROW PLAYER'S ATTACK	66
D9	SANCTIONS SCALE AND CONSEQUENCES	67
D10	LOCATION OF THE REFEREEING CORPS AND THEIR ASSISTANTS	68
D11	REFEREES' OFFICIAL HAND SIGNALS	69-75
D12	LINE JUDGES' OFFICIAL FLAG SIGNALS	76-77
PAR	T 3: DEFINITIONS	78
IND		81
пир	<u>-^-</u>	0 1

GAME CHARACTERISTICS Volleyball is a sport played by two teams on a playing court divided by a net. There are different versions available for specific circumstances in order to offer the versatility of the game to everyone. The object of the game is to send the ball over the net in order to ground it on the opponent's court, and to prevent the same effort by the opponent. The team has three hits for returning the ball (in addition to the block contact). The ball is put in play with a service: hit by the server over the net to the opponents. The rally continues until the ball is grounded on the playing court, goes "out" or a team fails to return it properly. In Volleyball, the team winning a rally scores a point (Rally Point System). When the receiving team wins a rally, it gains a point and the right to serve, and its players rotate one position clockwise. OFFICIAL VOLLEYBALL RULES 2015-2016



INTRODUCTION

Volleyball is one of the most successful and popular competitive and recreational sports in the world. It is **fast**, it is **exciting** and the action is **explosive**. Yet Volleyball comprises several crucial overlapping elements whose complimentary **interactions** render it unique amongst rally games.



In recent years the FIVB has made great strides in adapting the game to a modern audience.

This text is aimed at a broad Volleyball public – players, coaches, referees, spectators, commentators – for the following reasons:

- understanding the rules better, allows better play coaches can create better team structure and tactics, allowing players full rein to display their skills;
- understanding the relationship between rules allows officials to make better decisions.

This introduction at first focuses on Volleyball as a competitive sport, before setting out to identify the main qualities required for successful refereering.

VOLLEYBALL IS A COMPETITIVE SPORT

Competition taps latent strengths. It exhibits the best of ability, spirit, creativity and aesthetics. The rules are structured to allow **all** of these qualities. With a few exceptions, Volleyball allows all players to operate both at the net (in attack) and in the back of the court (to defend or serve).

William Morgan, the game's creator, would still recognize it because Volleyball has retained certain distinctive and essential elements over the years. Some of these it shares with other net/ball/racquet games:

- Service
- Rotation (taking turns to serve)
- Attack
- Defence

Volleyball is, however, unique amongst net games in insisting that the ball is in constant flight – a flying ball – and by allowing each team a degree of internal passing before the ball must be returned to the opponents.



The introduction of a specialist defensive player – the Libero – has moved the game forward in terms of rally length and multi-phase play. Modifications to the service rule have changed the act of service from simply a means of putting the ball in play to an offensive weapon.

The concept of rotation is entrenched to allow for all-round athletes. The rules on player positions must permit teams to have flexibility and to create interesting developments in tactics.

Competitors use this framework to contest techniques, tactics and power. The framework also allows players a freedom of expression to enthuse spectators and viewers.

And the image of Volleyball is increasingly a good one.

THE REFEREE WITHIN THIS FRAMEWORK

The essence of a good official lies in the concept of fairness and consistency:

- to **be** fair to every participant,
- to be **viewed** as fair by the spectators.


This demands a huge element of trust – the referee must be trusted to allow the players to entertain:

- by being accurate in his/her judgement;
- by understanding why the rule is written;
- by being an efficient organizer;
- by allowing the competition to flow and by **directing** it to a conclusion;
- by being an **educator** using the rules to penalise the unfair or admonish the impolite;
- by promoting the game that is, by allowing the spectacular elements in the game to shine and the best players to do what they do best: entertain the public.

Finally we can say that a good referee will use the rules to make the competition a fulfilling experience for **all** concerned.

To those who have read thus far, view the rules which follow as the current state of development of a great game, but keep in mind why these preceding few paragraphs may be of equal importance to you in your own position within the sport.

Get involved! Keep the ball flying!





CHAPTER 1 FACILITIES AND EQUIPMENT

		See Rules
1	PLAYING AREA	
	The playing area includes the playing court and the free zone. It shall be rectangular and symmetrical.	1.1, D1a, D1b
1.1	DIMENSIONS	D2
	The playing court is a rectangle measuring $18 \times 9 \text{ m}$, surrounded by a free zone which is a minimum of 3 m wide on all sides.	
	The free playing space is the space above the playing area which is free from any obstructions. The free playing space shall measure a minimum of 7 m in height from the playing surface.	
	For FIVB, World and Official Competitions, the free zone shall measure a minimum of 5 m from the side lines and 6.5 m from the end lines. The free playing space shall measure a minimum of 12.5 m in height from the playing surface.	
1.2	PLAYING SURFACE	
1.2.1	The surface must be flat, horizontal and uniform. It must not present any danger of injury to the players. It is forbidden to play on rough or slippery surfaces.	
	For FIVB, World and Official Competitions, only a wooden or synthetic surface is allowed. Any surface must be previously approved by the FIVB.	
1.2.2	synthetic surface is allowed. Any surface must be previously	
1.2.2	synthetic surface is allowed. Any surface must be previously approved by the FIVB. On indoor courts the surface of the playing court must be of a light	1.1, 1.3
1.2.2	synthetic surface is allowed. Any surface must be previously approved by the FIVB. On indoor courts the surface of the playing court must be of a light colour. For FIVB, World and Official Competitions, white colours are required for the lines. Other colours, different from each other,	1.1, 1.3 1.3

1.3	LINES ON THE COURT	D2
1.3.1	All lines are 5 cm wide. They must be of a light colour which is different from the colour of the floor and from any other lines.	1.2.2
1.3.2	Boundary lines	
	Two side lines and two end lines mark the playing court. Both side lines and end lines are drawn inside the dimensions of the playing court.	1.1
1.3.3	Centre line	
	The axis of the centre line divides the playing court into two equal courts measuring 9×9 m each; however the entire width of the line is considered to belong to both courts equally. This line extends beneath the net from side line to side line.	D2
1.3.4	Attack line	
	On each court, an attack line, whose rear edge is drawn 3 m back from the axis of the centre line, marks the front zone.	1.3.3, 1.4.1
	For FIVB, World and Official Competitions, the attack line is extended by the addition of broken lines from the side lines, with five 15 cm short lines 5 cm wide, drawn 20 cm from each other to a total length of 1.75 m. The "coach's restriction line" (a broken line which extends from the attack line to the end line	D2
	of the court, parallel to the side line and 1.75 metres from it) is composed of 15 cm short lines drawn 20 cm apart to mark the limit of the coach's area of operation.	
1.4	composed of 15 cm short lines drawn 20 cm apart to mark the	D1b, D2
1.4	composed of 15 cm short lines drawn 20 cm apart to mark the limit of the coach's area of operation.	D1b, D2 19.3.1.4, 23.3.2.3e, D2
	composed of 15 cm short lines drawn 20 cm apart to mark the limit of the coach's area of operation. ZONES AND AREAS	19.3.1.4,
	composed of 15 cm short lines drawn 20 cm apart to mark the limit of the coach's area of operation. ZONES AND AREAS Front zone On each court the front zone is limited by the axis of the centre line and	19.3.1.4, 23.3.2.3e, D2 1.3.3, 1.3.4, 19.3.1.4,
	composed of 15 cm short lines drawn 20 cm apart to mark the limit of the coach's area of operation. ZONES AND AREAS Front zone On each court the front zone is limited by the axis of the centre line and the rear edge of the attack line. The front zone is considered to extend beyond the side lines to the end	19.3.1.4, 23.3.2.3e, D2 1.3.3, 1.3.4, 19.3.1.4, 23.3.2.3e
1.4.1	composed of 15 cm short lines drawn 20 cm apart to mark the limit of the coach's area of operation. ZONES AND AREAS Front zone On each court the front zone is limited by the axis of the centre line and the rear edge of the attack line. The front zone is considered to extend beyond the side lines to the end of the free zone.	19.3.1.4, 23.3.2.3e, D2 1.3.3, 1.3.4, 19.3.1.4, 23.3.2.3e
1.4.1	composed of 15 cm short lines drawn 20 cm apart to mark the limit of the coach's area of operation. ZONES AND AREAS Front zone On each court the front zone is limited by the axis of the centre line and the rear edge of the attack line. The front zone is considered to extend beyond the side lines to the end of the free zone. Service zone	19.3.1.4, 23.3.2.3e, D2 1.3.3, 1.3.4, 19.3.1.4, 23.3.2.3e



1.4.3	Substitution zone	
	The substitution zone is limited by the extension of both attack lines up to the scorer's table.	1.3.4, 15.6.1, D1b
1.4.4	Libero Replacement zone	
	The Libero Replacement zone is part of the free zone on the side of the team benches, limited by the extension of the attack line up to the end line.	19.3.2.7, D1b
1.4.5	Warm-up area	
	For FIVB, World and Official Competitions, the warm-up areas, sized approximately 3 \times 3 m, are located in both of the bench-side corners, outside the free zone.	24.2.5, D1a, D1b
1.4.6	Penalty area	
	A penalty area, sized approximately 1 \times 1 m and equipped with two chairs, is located in the control area, outside the prolongation of each end line. They may be limited by a 5 cm wide red line.	21.3.2.1, D1a, D1b
1.5	TEMPERATURE	
1.5	The minimum temperature shall not be below 10° C (50° F).	
	For FIVB, World and Official Competitions, the maximum	
	temperature shall not be higher than 25° C (77° F) and the minimum not lower than 16° C (61° F).	
1.6	temperature shall not be higher than 25° C (77° F) and the	
1.6	temperature shall not be higher than 25° C (77° F) and the minimum not lower than 16° C (61° F).	1
1.6	temperature shall not be higher than 25° C (77° F) and the minimum not lower than 16° C (61° F). LIGHTING For FIVB, World and Official Competitions, the lighting on the playing area should be 1000 to 1500 lux measured at 1 m above	1 D3
	temperature shall not be higher than 25° C (77° F) and the minimum not lower than 16° C (61° F). LIGHTING For FIVB, World and Official Competitions, the lighting on the playing area should be 1000 to 1500 lux measured at 1 m above the surface of the playing area.	
2	temperature shall not be higher than 25° C (77° F) and the minimum not lower than 16° C (61° F). LIGHTING For FIVB, World and Official Competitions, the lighting on the playing area should be 1000 to 1500 lux measured at 1 m above the surface of the playing area. NET AND POSTS	
2 2.1	temperature shall not be higher than 25° C (77° F) and the minimum not lower than 16° C (61° F). LIGHTING For FIVB, World and Official Competitions, the lighting on the playing area should be 1000 to 1500 lux measured at 1 m above the surface of the playing area. NET AND POSTS HEIGHT OF THE NET Placed vertically over the centre line there is a net whose top is set at the	D3

2.2 STRUCTURE

The net is 1 m wide and 9.50 to 10 metres long (with 25 to 50 cm on each side of the side bands), made of 10 cm square black mesh.

D3

For FIVB, World and Official Competitions, in conjunction with specific competition regulations, the mesh may be modified to facilitate advertising according to marketing agreements.

At its top a horizontal band, 7 cm wide, made of two-fold white canvas, is sewn along its full length. Each extreme end of the band has a hole, through which passes a cord, fastening the band to the posts for keeping its top taut.

Within the band, a flexible cable fastens the net to the posts and keeps its top taut.

At the bottom of the net there is another horizontal band, 5cm wide, similar to the top band, through which is threaded a rope. This rope fastens the net to the posts and keeps its lower part taut.

2.3 SIDE BANDS

Two white bands are fastened vertically to the net and placed directly above each side line.

They are 5 cm wide and 1 m long and are considered as part of the net.

1.3.2, D3

2.4 ANTENNAE

An antenna is a flexible rod, 1.80 m long and 10 mm in diameter, made of fibreglass or similar material.

An antenna is fastened at the outer edge of each side band. The antennae are placed on opposite sides of the net.

2.3, D3

The top 80 cm of each antenna extends above the net and is marked with 10 cm stripes of contrasting colour, preferably red and white.

The antennae are considered as part of the net and laterally delimit the crossing space.

10.1.1, D3, D5a, D5b

2.5 POSTS

2.5.1 The posts supporting the net are placed at a distance of 0.50-1.00 m outside the side lines. They are 2.55 m high and preferably adjustable.

D3

For all FIVB, World and Official Competitions, the posts supporting the net are placed at a distance of 1 m outside the side lines.

2.5.2 The posts are rounded and smooth, fixed to the ground without wires. There shall be no dangerous or obstructing devices.



2.6 ADDITIONAL EQUIPMENT

All additional equipment is determined by FIVB regulations.

3 BALLS

3.1 STANDARDS

The ball shall be spherical, made of a flexible leather or synthetic leather case with a bladder inside, made of rubber or a similar material.

Its colour may be a uniform light colour or a combination of colours.

Synthetic leather material and colour combinations of balls used in international official competitions should comply with FIVB standards.

Its circumference is 65-67 cm and its weight is 260-280 g.

Its inside pressure shall be 0.30 to 0.325 kg/cm² (4.26 to 4.61 psi) (294.3 to 318.82 mbar or hPa).

3.2 UNIFORMITY OF BALLS

All balls used in a match must have the same standards regarding circumference, weight, pressure, type, colour, etc.

FIVB, World and Official Competitions, as well as National or League Championships, must be played with FIVB approved balls, unless by agreement of FIVB.

3.3 FIVE-BALL SYSTEM

For FIVB, World and Official Competitions, five balls shall be used. In this case, six ball retrievers are stationed, one at each corner of the free zone and one behind each referee.

D10

3.1



CHAPTER 2 **PARTICIPANTS**

		See Rules
4	TEAMS	
4.1	TEAM COMPOSITION	
4.1.1	For the match, a team may consist of up to 12 players, plus	5.2, 5.3
	Coaching Staff: one coach, a maximum of two assistant coaches,Medical Staff: one team therapist and one medical doctor.	
	Only those listed on the score sheet may normally enter the Competition/ Control Area and take part in the official warm up and in the match.	
	For FIVB, World and Official competitions for Seniors, up to 14 players may be recorded on the score sheet and play in a match. The maximum five staff members on the bench (including the coach) are chosen by the coach him/herself but must be listed on the score sheet, and be registered on the O-2(bis).	
	For FIVB, World and Official Competitions, a medical doctor and team therapist should be part of the Delegation and accredited beforehand by the FIVB. However, for FIVB, World and Official Competitions for Seniors, if they are not included as members on the team bench, they must sit against the delimitation fence, inside the Competition-Control Area and may only intervene if invited by the referees to deal with an emergency to the players. The team therapist (even if not on the bench) may assist with the warm up until the start of the official net warm up session.	D1a 7.2.1
4.1.2	One of the players, other than the Libero, is the team captain, who shall be indicated on the score sheet.	5.1, 19.1.3
4.1.3	Only the players recorded on the score sheet may enter the court and play in the match. Once the coach and the team captain have signed the score sheet, (team list for electronic score sheet) the recorded players cannot be changed.	1, 4.1.1, 5.1.1, 5.2.2
4.2	LOCATION OF THE TEAM	
4.2.1	The players not in play should either sit on their team bench or be in their warm-up area. The coach and other team members sit on the bench, but may temporarily leave it.	1.4.5, 5.2.3, 7.3.3

See Rules



	The benches for the teams are located beside the scorer's table, outside the free zone.	D1a, D1b
4.2.2	Only the team composition members are permitted to sit on the bench during the match and to participate in the official warm-up session.	4.1.1, 7.2
4.2.3	Players not in play may warm-up without balls as follows:	
4.2.3.1	during play: in the warm-up areas;	1.4.5, 8.1, D1a, D1b
4.2.3.2	during time-outs and technical time-outs: in the free zone behind their court. $ \\$	1.3.3, 15.4
4.2.4	During set intervals, players may warm-up using balls within their own free zone. During the extended interval between sets 2 and 3 (if used), players may use their own court as well.	18.1
4.3	EQUIPMENT	
	A player's equipment consists of a jersey, shorts, socks (the uniform) and sport shoes.	
4.3.1	The colour and the design for the jerseys, shorts and socks must be uniform for the team (except for the Libero). The uniforms must be clean.	4.1, 19.2
4.3.2	The shoes must be light and pliable with rubber or composite soles without heels.	
4.3.3	Players' jerseys must be numbered from 1 to 20.	4.3.3.2
4.3.3.1	The number must be placed on the jersey at the centre of the front and of the back. The colour and brightness of the numbers must contrast with the colour and brightness of the jerseys.	
4.3.3.2	The number must be a minimum of 15 cm in height on the chest, and a minimum of 20 cm in height on the back. The stripe forming the numbers shall be a minimum of 2 cm in width.	
4.3.4	The team captain must have on his/her jersey a stripe of 8 x 2 cm underlining the number on the chest.	5.1
4.3.5	It is forbidden to wear uniforms of a colour different from that of the other players (except for the Liberos), and/or without official numbers.	19.2
4.4	CHANGE OF EQUIPMENT	
	The 1st referee may authorize one or more players:	23
4.4.1	to play barefoot;	
4.4.2	to change wet or damaged uniforms between sets or after substitution,	12 15 5
4.4.2	provided that the colour, design and number of the new uniform(s) are the same;	4.3, 15.5

4.4.3	to play in training suits in cold weather, provided that they are of the same colour and design for the whole team (except for the Liberos) and numbered according to Rule 4.3.3.	4.1.1, 19.2
4.5	FORBIDDEN OBJECTS	
4.5.1	It is forbidden to wear objects which may cause injury or give an artificial advantage to the player.	
4.5.2	Players may wear glasses or lenses at their own risk.	
4.5.3	Compression pads (padded injury protection devices) may be worn for protection or support.	
	For FIVB, World and Official competitions for seniors, these devices must be of the same colour as the corresponding part of the uniform.	
5	TEAM LEADERS	
	Both the team captain and the coach are responsible for the conduct and discipline of their team members.	20
	The Liberos cannot be either team or game captain.	
5.1	CAPTAIN	
5.1.1	PRIOR TO THE MATCH, the team captain signs the score sheet and represents his/her team in the toss.	7.1, 25.2.1.1
5.1.2	DURING THE MATCH and while on the court, the team captain is the game captain. When the team captain is not on the court, the coach or the team captain must assign another player on the court, but not the Libero, to assume the role of game captain. This game captain maintains his/her responsibilities until he/she is substituted, or the team captain returns to play, or the set ends.	15.2.1
	When the ball is out of play, only the game captain is authorized to speak to the referees:	8.2
5.1.2.1	to ask for an explanation on the application or interpretation of the Rules, and also to submit the requests or questions of his/her teammates. If the game captain does not agree with the explanation of the 1st referee, he/she may choose to protest against such decision and immediately indicates to the 1st referee that he/she reserves the right to record an official protest on the score sheet at the end of the match;	23.2.4
5.1.2.2	to ask authorization:	
	a) to change all or part of the equipment,	4.3, 4.4.2
	b) to verify the positions of the teams,	7.4, 7.6



5.1.3.1 thanks the referees and signs the score sheet to ratify the result; 5.1.3.2 may, when it has been notified in due time to the 1st referee, confirm and record on the score sheet an official protest regarding the referee's application or interpretation of the rules. 5.2 COACH 5.2.1 Throughout the match, the coach conducts the play of his/her team from outside the playing court. He/she selects the starting line-ups, the substitutes, and takes time-outs. In these functions his/her contacting official is the 2nd referee. 5.2.2 PRIOR TO THE MATCH, the coach records or checks the names and numbers of his/her players on the score sheet, and then signs it. 5.2.3 DURING THE MATCH, the coach: 5.2.3.1 prior to each set, gives the 2nd referee or the scorer the line-up sheet(s) duly filled in and signed; 5.2.3.2 sits on the team bench nearest to the scorer, but may leave it; 5.2.3.3 requests time-outs and substitutions; 5.2.3.4 may, as well as other team members, give instructions to the players on the court. The coach may give these instructions while standing or walking within the free zone in front of his/her team's bench from the extension of the attack line up to the warm-up area, without disturbing or delaying the match. For FIVB, World and Official Competitions, the coach is restricted	
 5.1.3.1 thanks the referees and signs the score sheet to ratify the result; 5.1.3.2 may, when it has been notified in due time to the 1st referee, confirm and record on the score sheet an official protest regarding the referee's application or interpretation of the rules. 5.2 COACH 5.2.1 Throughout the match, the coach conducts the play of his/her team from outside the playing court. He/she selects the starting line-ups, the substitutes, and takes time-outs. In these functions his/her contacting official is the 2nd referee. 5.2.2 PRIOR TO THE MATCH, the coach records or checks the names and numbers of his/her players on the score sheet, and then signs it. 5.2.3 DURING THE MATCH, the coach: 5.2.3.1 prior to each set, gives the 2nd referee or the scorer the line-up sheet(s) duly filled in and signed; 5.2.3.2 sits on the team bench nearest to the scorer, but may leave it; 5.2.3.3 requests time-outs and substitutions; 5.2.3.4 may, as well as other team members, give instructions to the players on the court. The coach may give these instructions while standing or walking within the free zone in front of his/her team's bench from the extension of the attack line up to the warm-up area, without disturbing or delaying the match. 	
 5.1.3.2 may, when it has been notified in due time to the 1st referee, confirm and record on the score sheet an official protest regarding the referee's application or interpretation of the rules. 5.2 COACH 5.2.1 Throughout the match, the coach conducts the play of his/her team from outside the playing court. He/she selects the starting line-ups, the substitutes, and takes time-outs. In these functions his/her contacting official is the 2nd referee. 5.2.2 PRIOR TO THE MATCH, the coach records or checks the names and numbers of his/her players on the score sheet, and then signs it. 5.2.3 DURING THE MATCH, the coach: 5.2.3.1 prior to each set, gives the 2nd referee or the scorer the line-up sheet(s) duly filled in and signed; 5.2.3.2 sits on the team bench nearest to the scorer, but may leave it; 5.2.3.3 requests time-outs and substitutions; 5.2.3.4 may, as well as other team members, give instructions to the players on the court. The coach may give these instructions while standing or walking within the free zone in front of his/her team's bench from the extension of the attack line up to the warm-up area, without disturbing or delaying the match. 	
 5.2.1 Throughout the match, the coach conducts the play of his/her team from outside the playing court. He/she selects the starting line-ups, the substitutes, and takes time-outs. In these functions his/her contacting official is the 2nd referee. 5.2.2 PRIOR TO THE MATCH, the coach records or checks the names and numbers of his/her players on the score sheet, and then signs it. 5.2.3 DURING THE MATCH, the coach: 5.2.3.1 prior to each set, gives the 2nd referee or the scorer the line-up sheet(s) duly filled in and signed; 5.2.3.2 sits on the team bench nearest to the scorer, but may leave it; 5.2.3.3 requests time-outs and substitutions; 5.2.3.4 may, as well as other team members, give instructions to the players on the court. The coach may give these instructions while standing or walking within the free zone in front of his/her team's bench from the extension of the attack line up to the warm-up area, without disturbing or delaying the match. 	
from outside the playing court. He/she selects the starting line-ups, the substitutes, and takes time-outs. In these functions his/her contacting official is the 2 nd referee. 5.2.2 PRIOR TO THE MATCH, the coach records or checks the names and numbers of his/her players on the score sheet, and then signs it. 5.2.3 DURING THE MATCH, the coach: 5.2.3.1 prior to each set, gives the 2 nd referee or the scorer the line-up sheet(s) duly filled in and signed; 5.2.3.2 sits on the team bench nearest to the scorer, but may leave it; 5.2.3.3 requests time-outs and substitutions; 5.2.3.4 may, as well as other team members, give instructions to the players on the court. The coach may give these instructions while standing or walking within the free zone in front of his/her team's bench from the extension of the attack line up to the warm-up area, without disturbing or delaying the match.	
numbers of his/her players on the score sheet, and then signs it. 5.2.3 DURING THE MATCH, the coach: 5.2.3.1 prior to each set, gives the 2 nd referee or the scorer the line-up sheet(s) duly filled in and signed; 5.2.3.2 sits on the team bench nearest to the scorer, but may leave it; 5.2.3.3 requests time-outs and substitutions; 5.2.3.4 may, as well as other team members, give instructions to the players on the court. The coach may give these instructions while standing or walking within the free zone in front of his/her team's bench from the extension of the attack line up to the warm-up area, without disturbing or delaying the match.	5.2
 5.2.3.1 prior to each set, gives the 2nd referee or the scorer the line-up sheet(s) duly filled in and signed; 5.2.3.2 sits on the team bench nearest to the scorer, but may leave it; 5.2.3.3 requests time-outs and substitutions; 5.2.3.4 may, as well as other team members, give instructions to the players on the court. The coach may give these instructions while standing or walking within the free zone in front of his/her team's bench from the extension of the attack line up to the warm-up area, without disturbing or delaying the match. 	,
duly filled in and signed; 5.2.3.2 sits on the team bench nearest to the scorer, but may leave it; 5.2.3.3 requests time-outs and substitutions; 5.2.3.4 may, as well as other team members, give instructions to the players on the court. The coach may give these instructions while standing or walking within the free zone in front of his/her team's bench from the extension of the attack line up to the warm-up area, without disturbing or delaying the match.	
 5.2.3.3 requests time-outs and substitutions; 5.2.3.4 may, as well as other team members, give instructions to the players on the court. The coach may give these instructions while standing or walking within the free zone in front of his/her team's bench from the extension of the attack line up to the warm-up area, without disturbing or delaying the match. 15.4, 15.5 1.3.4, 1.4.5 D1a, D1b, I 	7.6
5.2.3.4 may, as well as other team members, give instructions to the players on the court. The coach may give these instructions while standing or walking within the free zone in front of his/her team's bench from the extension of the attack line up to the warm-up area, without disturbing or delaying the match.	
on the court. The coach may give these instructions while standing or walking within the free zone in front of his/her team's bench from the extension of the attack line up to the warm-up area, without disturbing or delaying the match.	
For FIVB, World and Official Competitions, the coach is restricted D1a. D1b. I	
to performing his/her function behind the coach's restriction line.	D2
5.3 ASSISTANT COACH	
5.3.1 The assistant coach sits on the team bench, but has no right to intervene in the match.	
5.3.2 Should the coach have to leave his/her team for any reason including sanction, but excluding entering the court as a player, an assistant coach may assume the coach's functions for the duration of the absence, once confirmed to the referee by the game captain.	

CHAPTER 3 PLAYING FORMAT

		See Rules
6	TO SCORE A POINT, TO WIN A SET AND THE MATCH	
6.1	TO SCORE A POINT	
6.1.1	Point	
	A team scores a point:	
6.1.1.1	by successfully grounding the ball on the opponent's court;	8.3, 10.1.1
6.1.1.2	when the opponent team commits a fault;	6.1.2
6.1.1.3	when the opponent team receives a penalty.	16.2.3, 21.3.1
6.1.2	Fault	
	A team commits a fault by making a playing action contrary to the rules (or by violating them in some other way). The referees judge the faults and determine the consequences according to the rules:	
6.1.2.1	if two or more faults are committed successively, only the first one is counted; $ \\$	
6.1.2.2	if two or more faults are committed by opponents simultaneously, a DOUBLE FAULT is called and the rally is replayed.	6.1.2, D11 (23)
6.1.3	Rally and completed rally	
	A rally is the sequence of playing actions from the moment of the service hit by the server until the ball is out of play. A completed rally is the sequence of playing actions which results in the award of a point. This includes the award of a penalty and loss of service for serving faults out-with the time limit.	8.1, 8.2, 12.2.2.1, 12.4.4, 15.2.3, 15.11.1.3, 19.3.2.1, 19.3.2.9, 21.3.1
6.1.3.1	If the serving team wins a rally, it scores a point and continues to serve.	
6.1.3.2	If the receiving team wins a rally, it scores a point and it must serve next.	
		T 4 4 (0)
6.2	TO WIN A SET	D11 (9)
	A set (except the deciding 5 th set) is won by the team which first scores 25 points with a minimum lead of two points. In the case of a 24-24 tie, play is continued until a two-point lead is achieved (26-24; 27-25;).	6.3.2



6.3	TO WIN THE MATCH	D11 (9)
6.3.1	The match is won by the team that wins three sets.	6.2
6.3.2	In the case of a 2-2 tie, the deciding 5^{th} set is played to 15 points with a minimum lead of 2 points.	7.1
6.4	DEFAULT AND INCOMPLETE TEAM	
6.4.1	If a team refuses to play after being summoned to do so, it is declared in default and forfeits the match with the result 0-3 for the match and 0-25 for each set.	6.2, 6.3
6.4.2	A team that, without justifiable reason, does not appear on the playing court on time is declared in default with the same result as in Rule 6.4.1.	
6.4.3	A team that is declared INCOMPLETE for the set or for the match, loses the set or the match. The opponent team is given the points, or the points and the sets, needed to win the set or the match. The incomplete team keeps its points and sets.	6.2, 6.3, 7.3.1
7	STRUCTURE OF PLAY	
7.1	THE TOSS	
	Before the match, the 1 st referee carries out a toss to decide upon the first service and the sides of the court in the first set.	12.1.1
	If a deciding set is to be played, a new toss will be carried out.	6.3.2
7.1.1	The toss is taken in the presence of the two team captains.	5.1
7.1.2	The winner of the toss chooses:	
	EITHER	
7.1.2.1	the right to serve or to receive the service,	12.1.1
	OR	
7.1.2.2	the side of the court.	
	The loser takes the remaining choice.	
7.2	OFFICIAL WARM-UP SESSION	
7.2.1	Prior to the match, if the teams have previously had a playing court exclusively at their disposal, they are entitled to a 6-minute official warm-up period together at the net; if not, they may have 10 minutes.	
	For FIVB, World and Official competitions, teams will be entitled to a 10 minute warm up period together at the net.	

7.2.2	If either captain requests separate (consecutive) official warm-ups at the net, the teams are allowed 3 minutes each or 5 minutes each.	7.2.1
7.2.3	In the case of consecutive official warm-ups, the team that has the first service takes the first turn at the net.	7.1.2.1, 7.2.2
7.3	TEAM STARTING LINE-UP	
7.3.1	There must always be six players per team in play.	6.4.3
	The team's starting line-up indicates the rotational order of the players on the court. This order must be maintained throughout the set.	7.6
7.3.2	Before the start of each set, the coach has to present the starting line-up of his/her team on a line-up sheet. The sheet is submitted, duly filled in and signed, to the $2^{\rm nd}$ referee or the scorer.	5.2.3.1, 24.3.1, 25.2.1.2
7.3.3	The players who are not in the starting line-up of a set are the substitutes for that set (except the Liberos).	7.3.2, 15.5
7.3.4	Once the line-up sheet has been delivered to the 2^{nd} referee or scorer, no change in the line-up may be authorized without a regular substitution.	15.2.2, 15.5, D11 (5)
7.3.5	Discrepancies between players' position on court and on the line-up sheet are dealt with as follows:	24.3.1
7.3.5.1	when such a discrepancy is discovered before the start of the set, players' positions must be rectified according to those on the line-up sheet – there will be no sanction;	7.3.2
7.3.5.2	when, before the start of the set, any player on court is found not to be registered on the line-up sheet of that set, this player must be changed to conform to the line-up sheet – there will be no sanction;	7.3.2
7.3.5.3	however, if the coach wishes to keep such non-recorded player(s) on the court, he/she has to request regular substitution(s), by use of the corresponding hand signal, which will then be recorded on the score sheet.	15.2.2, D11 (5)
	If a discrepancy between players' positions and the line-up sheet is discovered later, the team at fault must revert to the correct positions. The opponent's points remain valid and in addition they receive a point and the next service. All points scored by the team at fault from the exact moment of the fault up to the discovery of the fault are cancelled.	
7.3.5.4	Where a player is found to be on court but he/she is not registered on the score sheet list of players, the opponent's points remain valid, and in addition they gain a point and service. The team at fault will lose all points and/or sets (0:25, if necessary) gained from the moment the non-registered player entered the court, and will have to submit a revised line-up sheet and send a new registered player into the court, in the position of the non-registered player.	6.1.2, 7.3.2



7.4	POSITIONS	D4
7.4		D4
	At the moment the ball is hit by the server, each team must be positioned within its own court in the rotational order (except the server).	7.6.1, 8.1, 12.4
7.4.1	The positions of the players are numbered as follows:	
7.4.1.1	the three players along the net are front-row players and occupy positions 4 (front-left), 3 (front-centre) and 2 (front-right);	
7.4.1.2	the other three are back-row players occupying positions 5 (back-left), 6 (back-centre) and 1 (back-right).	
7.4.2	Relative positions between players:	
7.4.2.1	each back-row player must be positioned further back from the centre line than the corresponding front-row player;	
7.4.2.2	the front-row players and the back-row players, respectively, must be positioned laterally in the order indicated in Rule 7.4.1.	
7.4.3	The positions of players are determined and controlled according to the positions of their feet contacting the ground as follows:	D4
7.4.3.1	each front-row player must have at least a part of his/her foot closer to the centre line than the feet of the corresponding back-row player;	1.3.3
7.4.3.2	each right (left) side player must have at least a part of his/her foot closer to the right (left) sideline than the feet of the centre player in that row.	1.3.2
7.4.4	After the service hit, the players may move around and occupy any position on their court and the free zone.	
7.5	POSITIONAL FAULT	D4, D11 (13)
7.5.1	The team commits a positional fault, if any player is not in his/her correct position at the moment the ball is hit by the server. This includes when a player is on court through illegal substitution.	7.3, 7.4, 15.9
7.5.2	If the server commits a serving fault at the moment of the service hit, the server's fault is counted before a positional fault.	12.4, 12.7.1
7.5.3	If the service becomes faulty after the service hit, it is the positional fault that will be counted.	12.7.2
7.5.4	A positional fault leads to the following consequences:	
7.5.4.1	the team is sanctioned with a point and service to the opponent;	6.1.3
7.5.4.2	players' positions must be rectified.	7.3, 7.4

7.6	ROTATION	
7.6.1	The rotational order is determined by the team's starting line-up and controlled with the service order and players' positions throughout the set.	7.3.1, 7.4.1, 12.2
7.6.2	When the receiving team has gained the right to serve, its players rotate one position clock-wise: the player in position 2 rotates to position 1 to serve, the player in position 1 rotates to position 6, etc.	12.2.2.2
7.7	ROTATIONAL FAULT	D11 (13)
7.7.1	A rotational fault is committed when the SERVICE is not made according to the rotational order. It leads to the following consequences in order:	7.6.1, 12
7.7.1.1	the team is sanctioned with a point and service to the opponent;	6.1.3
7.7.1.2	the players' rotational order must be rectified.	7.6.1
7.7.2	Additionally, the scorer should determine the exact moment when the fault was committed, and all points scored subsequently by the team at fault must be cancelled. The opponent's points remain valid.	25.2.2.2
	If that moment cannot be determined, no point(s) cancellation takes place, and a point and service to the opponent is the only sanction.	6.1.3





CHAPTER 4 PLAYING ACTIONS

See Rules

		See Rules
8	STATES OF PLAY	
8.1	BALL IN PLAY	
	The ball is in play from the moment of the hit of the service authorized by the $1^{\rm st}$ referee.	12, 12.3
8.2	BALL OUT OF PLAY	
	The ball is out of play at the moment of the fault which is whistled by one of the referees; in the absence of a fault, at the moment of the whistle.	
8.3	BALL "IN"	D11 (14), D12 (1)
	The ball is "in" if at any moment of its contact with the floor, some part of the ball touches the court, including the boundary lines.	1.1, 1.3.2
8.4	BALL "OUT"	
	The ball is "out" when:	
8.4.1	the part of the ball which contacts the floor is completely outside the boundary lines;	1.3.2, D11 (15), D12 (2)
8.4.2	it touches an object outside the court, the ceiling or a person out of play;	D11 (15), D12 (4)
8.4.3	it touches the antennae, ropes, posts or the net itself outside the side bands;	2.3, D3, D5a, D11 (15), D12 (4)
8.4.4	it crosses the vertical plane of the net either partially or totally outside the crossing space, except in the case of Rule 10.1.2;	2.3, D5a, D5b, D11 (15), D12 (4)
8.4.5	it crosses completely the lower space under the net.	23.3.2.3f, D5a, D11 (22)

9	PLAYING THE BALL	
9		
	Each team must play within its own playing area and space	
	(except Rule 10.1.2). The ball may, however, be retrieved from beyond the free zone.	
9.1	TEAM HITS	
	A hit is any contact with the ball by a player in play.	14.4.1
	The team is entitled to a maximum of three hits (in addition to blocking), for returning the ball. If more are used, the team commits the fault of "FOUR HITS".	
9.1.1	CONSECUTIVE CONTACTS	
	A player may not hit the ball two times consecutively	9.2.3, 14.2, 14.4.2
	(except Rules 9.2.3, 14.2 and 14.4.2).	
9.1.2	SIMULTANEOUS CONTACTS	
	Two or three players may touch the ball at the same moment.	
9.1.2.1	When two (or three) team-mates touch the ball simultaneously, it is counted as two (or three) hits (with the exception of blocking). If they reach for the ball, but only one of them touches it, one hit is counted. A collision of players does not constitute a fault.	
9.1.2.2	When two opponents touch the ball simultaneously over the net and the ball remains in play, the team receiving the ball is entitled to another three hits. If such a ball goes "out", it is the fault of the team on the opposite side.	
9.1.2.3	If simultaneous hits by two opponents over the net lead to an extended contact with the ball, play continues.	9.1.2.2
9.1.3	ASSISTED HIT	
	Within the playing area, a player is not permitted to take support from a team-mate or any structure/object in order to hit the ball.	1
	However, a player who is about to commit a fault (touch the net or cross the centre line, etc.) may be stopped or held back by a team-mate.	1.3.3, 11.4.4
9.2	CHARACTERISTICS OF THE HIT	
9.2.1	The ball may touch any part of the body.	
9.2.2	The ball must not be caught and/or thrown. It can rebound in any direction.	9.3.3



9.2.3	The ball may touch various parts of the body, provided that the contacts take place simultaneously.	
	Exceptions:	
9.2.3.1	at blocking, consecutive contacts may be made by one or more player(s), provided that the contacts occur during one action;	14.1.1, 14.2
9.2.3.2	at the first hit of the team, the ball may contact various parts of the body consecutively, provided that the contacts occur during one action.	9.1, 14.4.1
9.3	FAULTS IN PLAYING THE BALL	
9.3.1	FOUR HITS: a team hits the ball four times before returning it.	9.1, D11 (18)
9.3.2	ASSISTED HIT: a player takes support from a team-mate or any structure/object in order to hit the ball within the playing area.	9.1.3
9.3.3	CATCH: the ball is caught and/or thrown; it does not rebound from the hit.	9.2.2, D11 (16)
9.3.4	DOUBLE CONTACT: a player hits the ball twice in succession or the ball contacts various parts of his/her body in succession.	9.2.3, D11 (17)
10	BALL AT THE NET	
10 1	BALL AT THE NET	
10.1	BALL CROSSING THE NET	24402.05
		2.4, 10.2, D5a
10.1	BALL CROSSING THE NET The ball sent to the opponent's court must go over the net within the crossing space. The crossing space is the part of the vertical plane of the	2.4, 10.2, D5a 2.2
10.1 10.1.1 10.1.1.1	BALL CROSSING THE NET The ball sent to the opponent's court must go over the net within the crossing space. The crossing space is the part of the vertical plane of the net limited as follows:	
10.1 10.1.1 10.1.1.1 10.1.1.2	BALL CROSSING THE NET The ball sent to the opponent's court must go over the net within the crossing space. The crossing space is the part of the vertical plane of the net limited as follows: below, by the top of the net;	2.2
10.1 10.1.1 10.1.1.1 10.1.1.2	BALL CROSSING THE NET The ball sent to the opponent's court must go over the net within the crossing space. The crossing space is the part of the vertical plane of the net limited as follows: below, by the top of the net; at the sides, by the antennae, and their imaginary extension;	2.2
10.1 10.1.1 10.1.1.1 10.1.1.2 10.1.1.3 10.1.2	BALL CROSSING THE NET The ball sent to the opponent's court must go over the net within the crossing space. The crossing space is the part of the vertical plane of the net limited as follows: below, by the top of the net; at the sides, by the antennae, and their imaginary extension; above, by the ceiling. The ball that has crossed the net plane to the opponent's free zone totally or partly through the external space, may be played back within	2.2
10.1 10.1.1.1 10.1.1.2 10.1.1.3 10.1.2	BALL CROSSING THE NET The ball sent to the opponent's court must go over the net within the crossing space. The crossing space is the part of the vertical plane of the net limited as follows: below, by the top of the net; at the sides, by the antennae, and their imaginary extension; above, by the ceiling. The ball that has crossed the net plane to the opponent's free zone totally or partly through the external space, may be played back within the team hits, provided that:	2.2 2.4 9.1, D5b
10.1 10.1.1.1 10.1.1.2 10.1.1.3 10.1.2	BALL CROSSING THE NET The ball sent to the opponent's court must go over the net within the crossing space. The crossing space is the part of the vertical plane of the net limited as follows: below, by the top of the net; at the sides, by the antennae, and their imaginary extension; above, by the ceiling. The ball that has crossed the net plane to the opponent's free zone totally or partly through the external space, may be played back within the team hits, provided that: the opponent's court is not touched by the player; the ball, when played back, crosses the net plane again totally or partly	2.2 2.4 9.1, D5b

PART 2 - SECTION 1: GAME

10.1.3	The ball that is heading towards the opponent's court through the lower space is in play until the moment it has completely crossed the vertical plane of the net.	23.3.2.3f, D5a, D11 (22)
10.2	BALL TOUCHING THE NET	
	While crossing the net, the ball may touch it.	10.1.1
10.3	BALL IN THE NET	
10.3.1	\ensuremath{A} ball driven into the net may be recovered within the limits of the three team hits.	9.1
10.3.2	If the ball rips the mesh of the net or tears it down, the rally is cancelled and replayed.	
11	PLAYER AT THE NET	
11.1	REACHING BEYOND THE NET	
11.1.1	In blocking, a player may touch the ball beyond the net, provided that he/she does not interfere with the opponent's play before or during the latter's attack hit.	14.1, 14.3
11.1.2	After an attack hit, a player is permitted to pass his/her hand beyond the net, provided that the contact has been made within his/her own playing space.	
11.2	PENETRATION UNDER THE NET	
11.2.1	It is permitted to penetrate into the opponent's space under the net, provided that this does not interfere with the opponent's play.	
11.2.2	Penetration into the opponent's court, beyond the centre line:	1.3.3, 11.2.2.1, D11 (22)
11.2.2.1	to touch the opponent's court with a foot (feet) is permitted, provided that some part of the penetrating foot (feet) remains either in contact with or directly above the centre line;	1.3.3, D11 (22)
11.2.2.2	2 to touch the opponent's court with any part of the body above the feet is permitted provided that it does not interfere with the opponent's play.	1.3.3, 11.2.2.1, D11 (22)
11.2.3	\ensuremath{A} player may enter the opponent's court after the ball goes out of play.	8.2
11.2.4	Players may penetrate into the opponent's free zone provided that they do not interfere with the opponent's play.	



11.3	CONTACT WITH THE NET	
11.3.1	Contact with the net by a player between the antennae, during the action of playing the ball, is a fault.	11.4.4, 23.3.2.3c, 24.3.2.3, D3
	The action of playing the ball includes (among others) take-off, hit (or attempt) and landing.	
11.3.2	Players may touch the post, ropes, or any other object outside the antennae, including the net itself, provided that it does not interfere with the play.	D3
11.3.3	When the ball is driven into the net, causing it to touch an opponent, no fault is committed.	
11.4	PLAYER'S FAULTS AT THE NET	
11.4.1	A player touches the ball or an opponent in the opponent's space before or during the opponent's attack hit.	11.1.1, D11 (20)
11.4.2	A player interferes with the opponent's play while penetrating into the opponent's space under the net.	11.2.1
11.4.3	A player's foot (feet) penetrates completely into the opponent's court.	11.2.2.2, D11 (22)
11.4.4	A player interferes with play by (amongst others):	
	 touching the net between the antennae or the antenna itself during his/her action of playing the ball, 	11.3.1
	- using the net between the antennae as a support or stabilizing aid	D11 (19)
	- creating an unfair advantage over the opponent by touching the net	
	 making actions which hinder an opponent's legitimate attempt to play the ball, 	
	– catching/ holding on to the net	
	Players close to the ball as it is played, or who are trying to play it, are considered in the action of playing the ball, even if no contact is made with the ball.	
	However, touching the net outside the antenna is not to be considered a fault (except for Rule 9.1.3.)	
12	SERVICE	
	The service is the act of putting the ball into play, by the back-right player, placed in the service zone.	1.4.2, 8.1, 12.4.1
12.1	FIRST SERVICE IN A SET	
12.1.1	The first service of the first set, as well as that of the deciding 5^{th} set is executed by the team determined by the toss.	6.3.2, 7.1

12.1.2	The other sets will be started with the service of the team that did not serve first in the previous set.	
12.2	SERVICE ORDER	
12.2.1	The players must follow the service order recorded on the line-up sheet.	7.3.1, 7.3.2
12.2.2	After the first service in a set, the player to serve is determined as follows:	12.1
12.2.2.	I when the serving team wins the rally, the player (or his/her substitute) who served before, serves again;	6.1.3, 15.5
12.2.2.2	2 when the receiving team wins the rally, it gains the right to serve and rotates before actually serving. The player who moves from the front-right position to the back-right position will serve.	6.1.3, 7.6.2
12.3	AUTHORIZATION OF THE SERVICE	
	The 1 st referee authorizes the service, after having checked that the two teams are ready to play and that the server is in possession of the ball.	12, D11 (1)
12.4	EXECUTION OF THE SERVICE	D11 (10)
12.4.1	The ball shall be hit with one hand or any part of the arm after being tossed or released from the hand(s).	
12.4.2	Only one toss or release of the ball is allowed. Dribbling or moving the ball in the hands is permitted.	
12.4.3	At the moment of the service hit or take-off for a jump service, the server must not touch the court (the end line included) or the floor outside the service zone.	1.4.2, 27.2.1.4, D11 (22), D12 (4)
	After the hit, he/she may step or land outside the service zone, or inside the court.	
12.4.4	The server must hit the ball within 8 seconds after the 1^{st} referee whistles for service.	12.3, D11 (11)
12.4.5	A service executed before the referee's whistle is cancelled and repeated.	12.3
12.5	SCREENING	D6, D11 (12)
12.5.1	The players of the serving team must not prevent their opponent, through individual or collective screening, from seeing the server and the flight path of the ball.	12.5.2
12.5.2	A player or a group of players of the serving team make(s) a screen by waving arms, jumping or moving sideways during the execution of the service, or by standing grouped to hide the server and the flight path of the ball.	12.4, D6



12.6	EALUTE MADE DUDING THE CEDVICE	
12.6	FAULTS MADE DURING THE SERVICE	
12.6.1	Serving faults.	
	The following faults lead to a change of service even if the opponent is out of position. The server:	12.2.2.2, 12.7.1
12.6.1.1	violates the service order,	12.2
12.6.1.2	2 does not execute the service properly.	12.4
12.6.2	Faults after the service hit.	
	After the ball has been correctly hit, the service becomes a fault (unless a player is out of position) if the ball:	12.4, 12.7.2
12.6.2.1	touches a player of the serving team or fails to cross the vertical plane of the net completely through the crossing space;	8.4.4, 8.4.5, 10.1.1, D11 (19)
12.6.2.2	goes "out";	8.4, D11 (15)
12.6.2.3	B passes over a screen.	12.5, D11 (12)
12.7	SERVING FAULTS AND POSITIONAL FAULTS	
12.7.1	If the server makes a fault at the moment of the service hit (improper execution, wrong rotational order, etc.) and the opponent is out of position, it is the serving fault which is sanctioned.	7.5.1, 7.5.2, 12.6.1
12.7.2	Instead, if the execution of the service has been correct, but the service subsequently becomes faulty (goes out, goes over a screen, etc.), the positional fault has taken place first and is sanctioned.	7.5.3, 12.6.2
13	ATTACK HIT	
13.1	CHARACTERISTICS OF THE ATTACK HIT	12, 14.1.1
13.1.1	All actions which direct the ball towards the opponent, with the exception of service and block, are considered as attack hits.	
13.1.2	During an attack hit, tipping is permitted only if the ball is cleanly hit, and not caught or thrown.	9.2.2
13.1.3	An attack hit is completed at the moment the ball completely crosses the vertical plane of the net or is touched by an opponent.	
12.2 —	DESTRICTIONS OF THE ATTACK HIT	
13.2	RESTRICTIONS OF THE ATTACK HIT	7.4.4
13.2.1	A front-row player may complete an attack hit at any height, provided that the contact with the ball has been made within the player's own playing space (except Rules 13.2.4 and 13.3.6).	7.4.1.1

PART 2 - SECTION 1: GAME

13.2.2	A back-row player may complete an attack hit at any height from behind the front zone:	1.4.1, 7.4.1.2, 19.3.1.2, D8
13.2.2.1	at his/her take-off, the player's foot (feet) must neither have touched nor crossed over the attack line;	1.3.4
13.2.2.2	after his/her hit, the player may land within the front zone.	1.4.1
13.2.3	A back-row player may also complete an attack hit from the front zone, if at the moment of the contact a part of the ball is lower than the top of the net.	1.4.1, 7.4.1.2, D8
13.2.4	No player is permitted to complete an attack hit on the OPPONENT'S service, when the ball is in the front zone and entirely higher than the top of the net.	1.4.1
13.3	FAULTS OF THE ATTACK HIT	
13.3.1	A player hits the ball within the playing space of the opposing team.	13.2.1, D11 (20)
13.3.2	A player hits the ball "out".	8.4, D11 (15)
13.3.3	A back-row player completes an attack hit from the front zone, if at the moment of the hit the ball is entirely higher than the top of the net.	1.4.1, 7.4.1.2, 13.2.3, D11 (21)
13.3.4	A player completes an attack hit on the opponent's service, when the ball is in the front zone and entirely higher than the top of the net.	1.4.1, 13.2.4, D11 (21)
13.3.5	A Libero completes an attack hit if at the moment of the hit the ball is entirely higher than the top of the net.	19.3.1.2, 23.3.2.3d, D11 (21)
13.3.6	A player completes an attack hit from higher than the top of the net when the ball is coming from an overhand finger pass by a Libero in his/her front zone.	1.4.1, 19.3.1.4, 23.3.2.3e, D11 (21)
14	BLOCK	
14.1	BLOCKING	
14.1.1	Blocking is the action of players close to the net to intercept the ball coming from the opponent by reaching higher than the top of the net, regardless of the height of the ball contact. Only front-row players are permitted to complete a block, but at the moment of the contact with the ball, a part of the body must be higher than the top of the net.	7.4.1.1
14.1.2	Block attempt	
	A block attempt is the action of blocking without touching the ball.	



14.1.3	Completed block	
	A block is completed whenever the ball is touched by a blocker.	D7
14.1.4	Collective block	
	A collective block is executed by two or three players close to each other and is completed when one of them touches the ball.	
14.2	BLOCK CONTACT	
	Consecutive (quick and continuous) contacts with the ball may occur by one or more blockers, provided that the contacts are made during one action.	9.1.1, 9.2.3
14.3	BLOCKING WITHIN THE OPPONENT'S SPACE	
	In blocking, the player may place his/her hands and arms beyond the net, provided that this action does not interfere with the opponent's play. Thus, it is not permitted to touch the ball beyond the net until an opponent has executed an attack hit.	13.1.1
14.4	BLOCK AND TEAM HITS	
14.4.1	A block contact is not counted as a team hit. Consequently, after a block contact, a team is entitled to three hits to return the ball.	9.1, 14.4.2
14.4.2	The first hit after the block may be executed by any player, including the one who has touched the ball during the block.	14.4.1
14.5	BLOCKING THE SERVICE	12, D11 (12)
	To block an opponent's service is forbidden.	
		()
14.6		D11 (20)
14.6.1	The blocker touches the ball in the OPPONENT'S space either before or simultaneously with the opponent's attack hit.	14.3
14.6.2	A back-row player or a Libero completes a block or participates in a completed block.	14.1, 14.5, 19.3.1.3
14.6.3	Blocking the opponent's service.	14.5, D11 (12)
14.6.4	The ball is sent "out" off the block.	8.4
14.6.5	Blocking the ball in the opponent's space from outside the antenna.	
14.6.6	A Libero attempts an individual or collective block.	14.1.1, 19.3.1.3

CHAPTER 5 INTERRUPTIONS, DELAYS AND INTERVALS

		See Rules
15	INTERRUPTIONS	
	An interruption is the time between one completed rally and the 1st referee's whistle for the next service. The only regular game interruptions are TIME-OUTS and SUBSTITUTIONS.	6.1.3, 8.1, 8.2, 15.4, 15.5, 24.2.6
15.1	NUMBER OF REGULAR GAME INTERRUPTIONS	
15.1		
	Each team may request a maximum of two time-outs and six substitutions per set.	6.2, 15.4, 15.5
	For FIVB, World and Official competitions for Seniors, the FIVB may reduce, by one, the number of team and/ or Technical Time Outs in accordance with sponsorship, marketing and broadcast agreements.	
15.2	SEQUENCE OF REGULAR GAME INTERRUPTIONS	
15.2.1	Request for one or two time-outs, and one request for substitution by either team may follow one another, within the same interruption.	15.4, 15.5
15.2.2	However, a team is not authorized to make consecutive requests for substitution during the same interruption. Two or more players may be substituted at the same time within the same request.	15.5, 15.6.1
15.2.3	There must be a completed rally between two separate substitution requests by the same team.	6.1.3, 15.5
15.3	REQUEST FOR REGULAR GAME INTERRUPTIONS	
15.3.1	Regular game interruptions may be requested by the coach, or in the absence of the coach, by the game captain, and only by them.	5.1.2, 5.2, 5.3.2, 15
15.3.2	Substitution before the start of a set is permitted, and should be recorded as a regular substitution in that set.	7.3.4



15.4	TIME-OUTS AND TECHNICAL TIME-OUTS	
15.4		
15.4.1	Time-out requests must be made by showing the corresponding hand signal, when the ball is out of play and before the whistle for service. All requested time-outs last for 30 seconds.	6.1.3, 8.2, 12.3, D11 (4)
	For FIVB, World and Official Competitions it is obligatory to use the buzzer and then the hand signal to request time-out.	D11 (4)
15.4.2	For FIVB, World and Official Competitions, in sets 1-4, two additional 60-second "Technical Time-Outs" are applied automatically when the leading team reaches the $8^{\rm th}$ and $16^{\rm th}$ point.	26.2.2.3
15.4.3	In the deciding (5th) set, there are no "Technical Time- Outs"; only two time-outs of 30 seconds duration may be requested by each team.	15.1
15.4.4	During all time-outs, the players in play must go to the free zone near their bench.	D1a
15.5	SUBSTITUTION	
15.5.1	A substitution is the act by which a player, other than the Libero or his/ her replacement player, after being recorded by the scorer, enters the game to occupy the position of another player, who must leave the court at that moment.	19.3.2.1, D11 (5)
15.5.2	When the substitution is enforced through injury to a player in play this may be accompanied by the coach (or game captain) showing the corresponding hand signal.	5.1.2.3, 5.2.3.3, 8.2, 12.3, D11 (5)
15.6	LIMITATION OF SUBSTITUTIONS	
15.6.1	A player of the starting line-up may leave the game, but only once in a set, and re-enter, but only once in a set, and only to his/her previous position in the line-up.	7.3.1
15.6.2	A substitute player may enter the game in place of a player of the starting line-up, but only once per set, and he/she can only be substituted by the same starting player.	7.3.1
15.7	EXCEPTIONAL SUBSTITUTION	
	A player (except the Libero) who cannot continue playing due to injury or illness, should be substituted legally. If this is not possible, the team is entitled to make an EXCEPTIONAL substitution, beyond the limits of Rule 15.6	15.6, 19.4.3

PART 2 - SECTION 1: GAME

An exceptional substitution means that any player who is not on the court at the time of the injury/illness, except the Libero, second Libero or their regular replacement player, may be substituted into the game for the injured/ill player. The substituted injured/ill player is not allowed to re-enter the match.

An exceptional substitution cannot be counted in any case as a regular substitution, but should be recorded on the score sheet as part of the total of substitutions in the set and the match.

15.8 SUBSTITUTION FOR EXPULSION OR DISQUALIFICATION

An EXPELLED or DISQUALIFIED player must be substituted immediately through a legal substitution. If this is not possible, the team is declared INCOMPLETE.

6.4.3, 7.3.1, 15.6, 21.3.2, 21.3.3, D11 (5)

15.9 ILLEGAL SUBSTITUTION

- 15.9.1 A substitution is illegal, if it exceeds the limitations indicated in Rule 15.6 (except the case of Rule 15.7), or an unregistered player is involved.
- 15.9.2 When a team has made an illegal substitution and the play has been resumed the following procedure shall apply, in sequence:
 - 8.1, 15.6
- 15.9.2.1 the team is penalized with a point and service to the opponent,
- 6.1.3

- 15.9.2.2 the substitution must be rectified,
- 15.9.2.3 the points scored by the team at fault since the fault was committed are cancelled; the opponent's points remain valid.

15.10 SUBSTITUTION PROCEDURE

15.10.1 Substitution must be carried out within the substitution zone.

1.4.3, D1b

15.10.2 A substitution shall only last the time needed for recording the substitution on the score sheet, and allowing entry and exit of the players.

15.10, 24.2.6, 25.2.2.3

- 15.10.3a The actual request for substitution starts at the moment of the entrance of the substitute player(s) into the substitution zone, ready to play, during an interruption. The coach does not need to make a substitution hand signal except if the substitution is for injury or before the start of the set.
- 15.10.3b If the player is not ready, the substitution is not granted and the team is sanctioned for a delay.

16.2. D9



15.10.30	The request for substitution is acknowledged and announced by the scorer or 2^{nd} referee, by use of the buzzer or whistle respectively. The 2^{nd} referee authorises the substitution.	24.2.6
	For FIVB, World and Official Competitions, numbered paddles are used to facilitate the substitution.	
15.10.4	If a team intends to make simultaneously more than one substitution, all substitute players must enter the substitution zone at the same time to be considered in the same request. In this case, substitutions must be made in succession, one pair of players after another. If one is illegal, the legal one(s) is/are granted and the illegal is rejected and subject to a delay sanction.	1.4.3, 15.2.2
15.11	IMPROPER REQUESTS	
15.11.1	It is improper to request any regular game interruption:	15
15.11.1.	during a rally or at the moment of or after the whistle to serve,	12.3
15.11.1.2	2 by a non-authorized team member,	5.1.2.3, 5.2.3.3
15.11.1.3	If or a second substitution by the same team during the same interruption, except in the case of injury/illness of a player in play.	15.2.2, 15.2.3, 16.1, 25.2.2.6
15.11.1.4	4 after having exhausted the authorized number of time-outs and substitutions.	15.1
15.11.2	The first improper request by a team in the match that does not affect or delay the game shall be rejected, but it must be recorded on the score sheet without any other consequences.	16.1, 25.2.2.6
15.11.3	Any further improper request in the match by the same team constitutes a delay.	16.1.4
16	GAME DELAYS	
16.1	TYPES OF DELAYS	
	An improper action of a team that defers resumption of the game is a delay and includes, among others:	
16.1.1	delaying regular game interruptions;	15.10.2
16.1.2	prolonging interruptions, after having been instructed to resume the game;	15
16.1.3	requesting an illegal substitution;	15.9
16.1.4	repeating an improper request;	15.11.3
16.1.5	delaying the game by a team member.	

16.2	DELAY SANCTIONS	D9
16.2.1	"Delay warning" and "delay penalty" are team sanctions.	
16.2.1.1	Delay sanctions remain in force for the entire match.	6.3
16.2.1.2	All delay sanctions are recorded on the score sheet.	25.2.2.6
16.2.2	The first delay in the match by a team member is sanctioned with a "DELAY WARNING".	4.1.1, D11 (25)
16.2.3	The second and subsequent delays of any type by any member of the same team in the same match constitute a fault and are sanctioned with a "DELAY PENALTY": a point and service to the opponent.	6.1.3, D11 (25)
16.2.4	Delay sanctions imposed before or between sets are applied in the following set.	18.1
17	EXCEPTIONAL GAME INTERRUPTIONS	
17.1	INJURY/ILLNESS	8.1
17.1.1	Should a serious accident occur while the ball is in play, the referee must stop the game immediately and permit medical assistance to enter the court.	
	The rally is then replayed.	6.1.3
17.1.2	If an injured/ill player cannot be substituted legally or exceptionally, the player is given a 3-minute recovery time, but not more than once for the same player in the match.	15.6, 15.7, 24.2.8
	If the player does not recover, his/her team is declared incomplete.	6.4.3, 7.3.1
17.2	EXTERNAL INTERFERENCE	
	If there is any external interference during the game, the play has to be stopped and the rally is replayed.	6.1.3, D11 (23)
17.3	PROLONGED INTERRUPTIONS	
17.3.1	If unforeseen circumstances interrupt the match, the $1^{\rm st}$ referee, the organizer and the Control Committee, if there is one, shall decide the measures to be taken to re-establish normal conditions.	23.2.3
17.3.2	Should one or several interruptions occur, not exceeding 4 hours in total:	17.3.1
17.3.2.1	if the match is resumed on the same playing court, the interrupted set shall continue normally with the same score, players (except expelled or disqualified ones) and positions. The sets already played will keep their scores;	1, 7.3



17.3.2.2 if the match is resumed on another playing court, the interrupted set is cancelled and replayed with the same team members and the same starting line-ups (except expelled or disqualified ones) and the record of all sanctions will be maintained. The sets already played will keep their scores.

7.3, 21.4.1, D9

17.3.3 Should one or several interruptions occur, exceeding 4 hours in total, the whole match shall be replayed.

18 INTERVALS AND CHANGE OF COURTS

18.1 INTER\/ΔIS

An interval is the time between sets. All intervals last three minutes.

4.2.4

During this period of time, the change of courts and line-up registrations of the teams on the score sheet are made.

7.3.2, 18.2, 25.2.1.2

The interval between the second and the third set can be extended up to 10 minutes by the competent body at the request of the organizer.

18.2 CHANGE OF COURTS

D11 (3)

18.2.1 After each set, the teams change courts, with the exception of the deciding set.

011 (3)

7.1

18.2.2 In the deciding set, once the leading team reaches 8 points, the teams change courts without delay and the player positions remain the same.

6.3.2, 7.4.1, 25.2.2.5

If the change is not made once the leading team reaches 8 points, it will take place as soon as the error is noticed. The score at the time that the change is made remains the same.



CHAPTER 6 THE LIBERO PLAYER

19	THE LIBERO PLAYER	
19.1	DESIGNATION OF THE LIBERO	5
19.1.1	Each team has the right to designate from the list of players on the score sheet up to two specialist defensive players: Liberos.	4.1.1
	In FIVB, World and Official competitions for Seniors, if a team has more than 12 players recorded in the score sheet, TWO Liberos are mandatory in the team list.	
19.1.2	All Liberos must be recorded on the score sheet in the special lines reserved for this.	5.2.2, 25.2.1.1, 26.2.1.1
19.1.3	The Libero on court is the Acting Libero. If there is another Libero, he/ she is the second Libero for the team.	
	Only one Libero may be on court at any time.	
19.2	EQUIPMENT	4.3
	The Libero player(s) must wear a uniform (OR JACKET/BIB FOR THE RE-DESIGNATED Libero) which has a different dominant colour from any colour of the rest of the team. The uniform must clearly contrast with the rest of the team.	
	The Libero uniforms must be numbered like the rest of the team.	
	For FIVB, World and Official competitions, the re-designated Libero should, if possible, wear the same style and colour of jersey as the original Libero, but should keep his/her own number.	
19.3	ACTIONS INVOLVING THE LIBERO	
19.3.1	The playing actions:	
19.3.1.1	The Libero is allowed to replace any player in a back row position.	7.4.1.2
19.3.1.2	He/she is restricted to perform as a back row player and is not allowed to complete an attack hit from anywhere (including playing court and free zone) if at the moment of the contact the ball is entirely higher than the top of the net.	13.2.2, 13.2.3, 13.3.5
19.3.1.3	He/she may not serve, block or attempt to block.	12.4.1, 14.6.2, 14.6.6, D11 (12)

See Rules



19.3.1.4	A player may not complete an attack hit when the ball is entirely higher than the top of the net, if the ball is coming from an overhand finger pass by a Libero in his/her front zone. The ball may be freely attacked if the Libero makes the same action from outside his/her front zone.	1.4.1, 13.3.6, 23.3.2.3d, e, D1b
19.3.2	Libero Replacements	
19.3.2.1	Libero Replacements are not counted as substitutions.	6.1.3, 15.5
	They are unlimited but there must be a completed rally between two Libero replacements (unless a penalty causes the team to rotate and the Libero to move to position four, or the Acting Libero becomes unable to play, making the rally incomplete.)	
19.3.2.2	The regular replacement player may replace and be replaced by either Libero. The Acting Libero can only be replaced by the regular replacement player for that position or by the second Libero.	
19.3.2.3	At the start of each set, the Libero cannot enter the court until the $2^{\rm nd}$ referee has checked the line-up and authorised a Libero replacement with a starting player.	7.3.2, 12.1
19.3.2.4	Other Libero replacements must only take place while the ball is out of play and before the whistle for service.	8.2, 12.3
19.3.2.5	A Libero replacement made after the whistle for service but before the service hit should not be rejected; however, at the end of the rally, the game captain must be informed that this is not a permitted procedure, and that repetition will be subject to delay sanctions.	12.3, 12.4, D9
19.3.2.6	Subsequent late Libero replacements shall result in the play being interrupted immediately, and the imposition of a delay sanction. The team to serve next will be determined by the level of the delay sanction.	16.2, D9
19.3.2.7	The Libero and the replacing player may only enter or leave the court through the Libero Replacement Zone.	1.4.4, D1b
19.3.2.8	Libero replacements must be recorded in the Libero Control Sheet (if one is used) or on the electronic score sheet.	26.2.2.1, 26.2.2.2
19.3.2.9	An illegal Libero replacement can involve (amongst others)	
	– no completed rally between Libero replacements,	6.1.3
	 the Libero being replaced by a player other than the second Libero or the regular replacement player. 	15.9
	An illegal Libero replacement should be considered in the same way as an illegal substitution:	15.9
	should the illegal Libero replacement be noticed before the start of the next rally, then this is corrected by the referees, and the team is sanctioned for delay;	D9

PART 2 - SECTION 1: GAME

	also the March Character and the confer to find a second s	
	should the illegal Libero replacement be noticed after the service hit, the consequences are the same as for an illegal substitution.	15.9
19.4	RE-DESIGNATION OF A NEW LIBERO	
19.4.1	The Libero $\bf becomes$ unable to play if injured, ill, expelled or disqualified.	21.3.2, 21.3.3,
	The Libero can be declared unable to play for any reason by the coach or, in the absence of a coach, by the game captain.	D9 5.1.2.1, 5.2.1
19.4.2	Team with one Libero	
19.4.2.1	When only one Libero is available for a team according to Rule 19.4.1, or the team has only one registered, and this Libero becomes or is declared unable to play, the coach (or game captain if no coach is present) may re-designate as Libero for the remainder of the match any other player (replacement player excepted) not on the court at the moment of the re-designation.	19.4, 19.4.1
19.4.2.2	If the Acting Libero becomes unable to play, he/she may be replaced by the regular replacement player or immediately and directly to court by a re-designated Libero. However, a <i>Libero who is the subject of a re-designation may not play for the remainder of the match.</i>	
	If the Libero is not on court when declared unable to play, he/she may also be the subject of a re-designation. The Libero declared unable to play may not play for the remainder of the match.	
19.4.2.3	The coach, or game captain if no coach is present, contacts the second referee informing him/her about the re-designation.	5.1.2.1, 5.2.1
19.4.2.4	Should a re-designated Libero become or be declared unable to play, further re-designations are permitted.	19.4.1
19.4.2.5	If the coach requests the team captain to be re-designated as the new Libero, this will be permitted – but the team captain must in this case relinquish all leadership privileges.	5.1.2, 19.4.1
19.4.2.6	In the case of a re-designated Libero, the number of the player re- designated as Libero must be recorded on the score sheet remarks section and on the Libero control sheet (or electronic score sheet if one is used.)	25.2.2.7, 26.2.2.1
19.4.3	Team with two Liberos	
19.4.3.1	Where a team has registered on the score sheet two Liberos, but one becomes unable to play the team has the right to play with only one Libero.	4.1.1, 19.1.1
	No re-designation will be allowed, however, unless the remaining Libero is unable to continue playing for the match.	19.4



19.5 SUMMARY

If the Libero is expelled or disqualified, he/she may be replaced immediately by the team's second Libero. Should the team have only one Libero, then it has the right to make a re-designation.

19.4, 21.3.2, 21.3.3



CHAPTER 7 PARTICIPANTS' CONDUCT

		See Rules
20	REQUIREMENTS OF CONDUCT	
20.1	SPORTSMANLIKE CONDUCT	
20.1.1	Participants must know the "Official Volleyball Rules" and abide by them.	
20.1.2	Participants must accept referees' decisions with sportsmanlike conduct, without disputing them.	
	In case of doubt, clarification may be requested only through the game captain.	5.1.2.1
20.1.3	Participants must refrain from actions or attitudes aimed at influencing the decisions of the referees or covering up faults committed by their team.	
20.2	FAIR PLAY	
20.2.1	Participants must behave respectfully and courteously in the spirit of FAIR PLAY, not only towards the referees, but also towards other officials, the opponent, team-mates and spectators.	
20.2.2	Communication between team members during the match is permitted.	5.2.3.4
21	MISCONDUCT AND ITS SANCTIONS	
21.1	MINOR MISCONDUCT	
	Minor misconduct offences are not subject to sanctions. It is the 1 st referee's duty to prevent the teams from approaching the sanctioning level.	5.1.2, 21.3
	This is done in two stages:	D9, D11 (6a)
	Stage 1: by issuing a verbal warning through the game captain;	
	Stage 2: by use of a YELLOW CARD to the team member(s) concerned. This formal warning is not in itself a sanction but a symbol that the team member (and by extension the team) has reached the sanctioning level for the match. It is recorded in the score sheet but has no immediate consequences.	

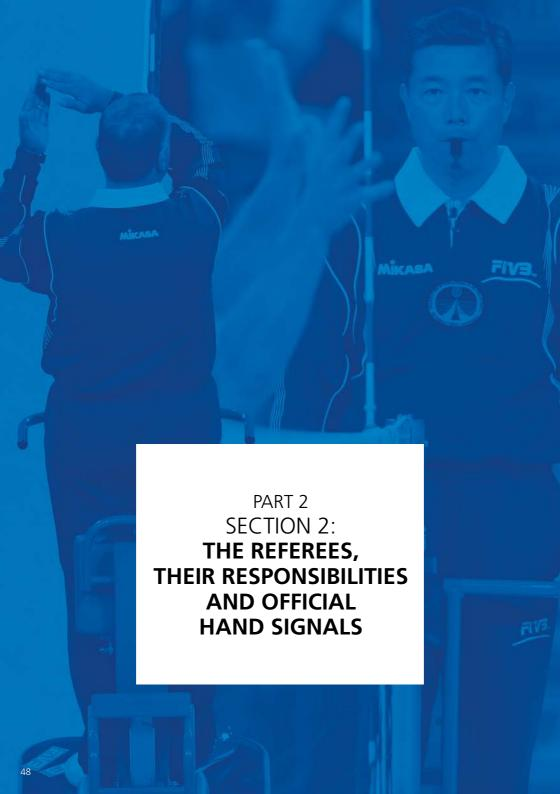


21.2	MISCONDUCT LEADING TO SANCTIONS	
	Incorrect conduct by a team member towards officials, opponents, team-mates or spectators is classified in three categories according to the seriousness of the offence.	4.1.1
21.2.1	Rude conduct: action contrary to good manners or moral principles.	
21.2.2	Offensive conduct: defamatory or insulting words or gestures or any action expressing contempt.	
21.2.3	Aggression: actual physical attack or aggressive or threatening behaviour.	
21.3	SANCTION SCALE	D9
	According to the judgment of the 1st referee and depending on the seriousness of the offence, the sanctions to be applied and recorded on the score sheet are: Penalty, Expulsion or Disqualification.	21.2, 25.2.2.6
21.3.1	Penalty	D11 (6b)
	The first rude conduct in the match by any team member is penalized with a point and service to the opponent.	4.1.1, 21.2.1
21.3.2	Expulsion	D11 (7)
21.3.2.1	A team member who is sanctioned by expulsion shall not play for the rest of the set, must be substituted legally and immediately if on court and must remain seated in the penalty area with no other consequences.	1.4.6, 4.1.1, 5.2.1, 5.3.2, D1a, D1b
	An expelled coach loses his/her right to intervene in the set and must remain seated in the penalty area.	5.2.3.3
21.3.2.2	The first offensive conduct by a team member is sanctioned by expulsion with no other consequences.	4.1.1, 21.2.2
21.3.2.3	The second rude conduct in the same match by the same team member is sanctioned by expulsion with no other consequences.	4.1.1, 21.2.1
21.3.3	Disqualification	D11 (8)
21.3.3.1	A team member who is sanctioned by disqualification must be substituted legally and immediately if on court and must leave the Competition-Control Area for the rest of the match with no other consequences.	4.1.1, D1a
21.3.3.2	The first physical attack or implied or threatened aggression is sanctioned by disqualification with no other consequences.	21.2.3
21.3.3.3	B The second offensive conduct in the same match by the same team member is sanctioned by disqualification with no other consequences.	4.1.1, 21.2.2

PART 2 - SECTION 1: GAME

21.3.3.4	The third rude conduct in the same match by the same team member is sanctioned by disqualification with no other consequences.	4.1.1, 21.2.1
21.4	APPLICATION OF MISCONDUCT SANCTIONS	
21.4.1	All misconduct sanctions are individual sanctions, remain in force for the entire match and are recorded on the score sheet.	21.3, 25.2.2.6
21.4.2	The repetition of misconduct by the same team member in the same match is sanctioned progressively (the team member receives a heavier sanction for each successive offence).	4.1.1, 21.2, 21.3, D9
21.4.3	Expulsion or disqualification due to offensive conduct or aggression does not require a previous sanction.	21.2, 21.3
21.5	MISCONDUCT BEFORE AND BETWEEN SETS	
	Any misconduct occurring before or between sets is sanctioned according to Rule 21.3 and sanctions apply in the following set.	18.1, 21.2, 21.3
21.6	SUMMARY OF MISCONDUCT AND CARDS USED	D11 (6a, 6b, 7, 8)
	Warning: no sanction – Stage 1: verbal warning Stage 2: symbol Yellow card	21.1
	Penalty: sanction – symbol Red card	21.3.1
	Expulsion: sanction – symbol Red + Yellow cards jointly	21.3.2
	Disqualification: sanction – symbol Red + Yellow card separately	21.3.3





CHAPTER 8 **REFEREES**

		See Rules
22	REFEREEING CORPS AND PROCEDURES	
22.1	COMPOSITION	
	The refereeing corps for a match is composed of the following officials:	
	– the 1 st referee,	23
	– the 2 nd referee,	24
	– the scorer,	25
	- four (two) line judges.	27
	Their location is shown in Diagram 10.	
	For FIVB, World and Official Competitions an assistant scorer is compulsory.	26
22.2	PROCEDURES	
22.2.1	Only the 1st and 2nd referees may blow a whistle during the match:	
22.2.1.1	the 1st referee gives the signal for the service that begins the rally;	6.1.3, 12.3
22.2.1.2	the $1^{\rm st}$ or $2^{\rm nd}$ referee signals the end of the rally, provided that they are sure that a fault has been committed and they have identified its nature.	
22.2.2	They may blow the whistle when the ball is out of play to indicate that they authorize or reject a team request.	5.1.2, 8.2
22.2.3	Immediately after the referee's whistle to signal the completion of the rally, they have to indicate with the official hand signals:	22.2.1.2, 28.1
22.2.3.1	if the fault is whistled by the 1st referee, he/she will indicate in order:	
	a) the team to serve,	12.2.2, D11 (2)
	b) the nature of the fault,	
	c) the player(s) at fault (if necessary).	



	If the fault is whistled by the 2 nd referee, he/she will indicate:	
	a) the nature of the fault,	
	b) the player at fault (if necessary),	
	c) the team to serve following the hand signal of the 1st referee.	12.2.2
	In this case, the 1st referee does not show either the nature of the fault or the player at fault, but only the team to serve.	D11 (2)
22.2.3.3	In the case of an attack hit fault or blocking fault by back row or Libero players, both referees indicate according to 22.2.3.1 and 22.2.3.2 above.	12.2.2, 13.3.3, 13.3.5, 19.3.1.2, 23.3.2.3d, e, D11 (21)
22.2.3.4	In the case of a double fault both referees indicate in order:	
	a) the nature of the fault,	17.3, D11 (23)
	b) the players at fault (if necessary),	
	The team to serve next is then indicated by the 1^{st} referee.	12.2.2, D11 (2)
22	44 PETER	
23	1st REFEREE	
23.1	LOCATION	
	The 1st referee carries out his/her functions standing on a referee's	D1 - D1 - D10
	stand located at one end of the net on the opposite side to the scorer. His/her view must be approximately 50 cm above the net.	D1a, D1b, D10
23.2	1.1	טום, טוט, טוט
23.2	His/her view must be approximately 50 cm above the net.	4.1.1, 6.3
	His/her view must be approximately 50 cm above the net. AUTHORITY The 1st referee directs the match from the start until the end. He/ she has authority over all members of the refereeing corps and the	
	His/her view must be approximately 50 cm above the net. AUTHORITY The 1st referee directs the match from the start until the end. He/ she has authority over all members of the refereeing corps and the members of the teams. During the match his/her decisions are final. He/she is authorized to overrule the decisions of other members of the refereeing corps, if it is	
	His/her view must be approximately 50 cm above the net. AUTHORITY The 1st referee directs the match from the start until the end. He/ she has authority over all members of the refereeing corps and the members of the teams. During the match his/her decisions are final. He/she is authorized to overrule the decisions of other members of the refereeing corps, if it is noticed that they are mistaken. He/she may even replace a member of the refereeing corps who is not	
23.2.1	His/her view must be approximately 50 cm above the net. AUTHORITY The 1st referee directs the match from the start until the end. He/she has authority over all members of the refereeing corps and the members of the teams. During the match his/her decisions are final. He/she is authorized to overrule the decisions of other members of the refereeing corps, if it is noticed that they are mistaken. He/she may even replace a member of the refereeing corps who is not performing his/her functions properly. He/she also controls the work of the ball retrievers, floor wipers and	4.1.1, 6.3

	However, at the request of the game captain, the 1st referee will give an explanation on the application or interpretation of the rules upon which he/she has based the decision.	5.1.2.1		
	If the game captain does not agree with this explanation and chooses to protest against such decision, he/she must immediately reserve the right to file and record this protest at the conclusion of the match. The 1st referee must authorize this right of the game captain.	5.1.2.1, 5.1.3.2, 25.2.3.2		
23.2.5	2.5 The 1st referee is responsible for determining before and during the match whether the playing area equipment and the conditions meet playing requirements.			
23.3	RESPONSIBILITIES			
23.3.1	Prior to the match, the 1 st referee:			
23.3.1.1	inspects the conditions of the playing area, the balls and other equipment;	Chapter 1, 23.2.5		
23.3.1.2	performs the toss with the team captains;	7.1		
23.3.1.3	controls the teams' warming-up.	7.2		
23.3.2	During the match, he/she is authorized:			
23.3.2.1	to issue warnings to the teams;	21.1		
23.3.2.2	to sanction misconduct and delays;	16.2, 21.2, D9, D11 (6a, 6b, 7, 8, 25)		
23.3.2.3	to decide upon:			
	a) the faults of the server and of the positions of the serving team, including the screen;	7.5, 12.4, 12.5, 12.7.1, D4, D6, D11 (12,13)		
	b) the faults in playing the ball;	9.3, D11 (16, 17)		
	c) the faults above the net, and the faulty contact of the player with the net, primarily on the attacker's side;	11.3.1,11.4.1, 11.4.4, D11 (20)		
	d) the attack hit faults of the Libero and back-row players;	13.3.3, 13.3.5, 24.3.2.4, D8, D11 (21)		
	e) the completed attack hits made by a player on a ball above net height coming from an overhand pass with fingers by the Libero in his/her front zone;	1.4.1, 13.3.6, 24.3.2.4, D11 (21)		
	f) the ball crossing completely the lower space under the net;	8.4.5, 24.3.2.7, D5a, D11 (22)		



	g) the completed block by back row players or the attempted block by the Libero.	14.6.2, 14.6.6, D11 (12)
23.3.3	At the end of the match, he/she checks the score sheet and signs it.	24.3.3, 25.2.3.3
24	2 nd REFEREE	
24.1	LOCATION	
	The 2 nd referee performs his/her functions standing outside the playing court near the post, on the opposite side of and facing the 1 st referee.	D1a, D1b, D10
24.2	AUTHORITY	
24.2.1	The 2^{nd} referee is the assistant of the 1^{st} referee, but has also his/her own range of jurisdiction.	24.3
	Should the 1^{st} referee become unable to continue his/her work, the 2^{nd} referee may replace him/her.	
24.2.2	He/she may, without whistling, also signal faults outside his/her range of jurisdiction, but may not insist on them to the $1^{\rm st}$ referee.	24.3
24.2.3	He/she controls the work of the scorer(s).	25.2, 26.2
24.2.4	He/she supervises the team members on the team bench and reports their misconduct to the $1^{\rm st}$ referee.	4.2.1
24.2.5	He/she controls the players in the warm-up areas.	4.2.3
24.2.6	He/she authorizes the regular game interruptions, controls their duration and rejects improper requests.	15, 15.11, 25.2.2.3
24.2.7	He/she controls the number of time-outs and substitutions used by each team and reports the 2^{nd} time-out and 5^{th} and 6^{th} substitutions to the 1^{st} referee and the coach concerned.	15.1, 25.2.2.3
24.2.8	In the case of an injury of a player, he/she authorizes an exceptional substitution or grants a 3-minute recovery time.	15.7, 17.1.2
24.2.9	He/she checks the floor condition, mainly in the front zone. He/she also checks, during the match, that the balls still fulfil the regulations.	1.2.1, 3
24.2.10	He/she supervises the team members in the penalty areas and reports their misconduct to the $1^{\rm st}$ referee.	1.4.6, 21.3.2
	For FIVB, World and Official Competitions, the duties recorded under 24.2.5 and 24.2.10 are carried out by the Reserve Referee.	

24.3	RESPONSIBILITIES					
24.3.1	At the start of each set, at the change of courts in the deciding set and whenever necessary, the 2^{nd} referee checks that the actual positions of the players on the court correspond to those on the line-up sheets.	5.2.3.1, 7.3.2, 7.3.5, 18.2.2				
24.3.2	During the match, he/she decides, whistles and signals:					
24.3.2.1	.3.2.1 penetration into the opponent's court, and the space under the net;					
24.3.2.2	positional faults of the receiving team;	7.5, D4, D11 (13)				
24.3.2.3	the faulty contact of the player with the net primarily on the blocker's side and with the antenna on his/her side of the court;	11.3.1				
24.3.2.4	24.3.2.4 the completed block by back row players or the attempted block by the Libero; or the attack hit fault by back row players or by the Libero;					
24.3.2.5	24.3.2.5 the contact of the ball with an outside object;					
24.3.2.6	4.3.2.6 the contact of the ball with the floor when the 1st referee is not in position to see the contact;					
24.3.2.7	3.2.7 the ball that crosses the net totally or partly outside of the crossing space to the opponent's court or contacts the antenna on his/her side of the court.					
24.3.3	3.3 At the end of the match, he/she checks and signs the score sheet.					
25	25 SCORER					
25.1	LOCATION					
	The scorer performs his/her functions seated at the scorer's table on the opposite side of the court from and facing the 1st referee.	D1a, D1b, D10				
25.2	RESPONSIBILITIES					
	He/she keeps the score sheet according to the rules, co-operating with the 2^{nd} referee.					
	He/she uses a buzzer or other sound device to notify irregularities or give signals to the referees on the basis of his/her responsibilities.					
25.2.1	Prior to the match and set, the scorer:					
25.2.1.1	registers the data of the match and teams, including the names and numbers of the Liberos, according to the procedures in force, and obtains the signatures of the captains and the coaches;	4.1, 5.1.1, 5.2.2, 7.3.2, 19.1.2, 19.4.2.6				



25.2.1.2	records the starting line-up of each team from the line-up sheet.	5.2.3.1, 7.3.2
	If he/she fails to receive the line-up sheets on time, he/she immediately notifies this fact to the $2^{\rm nd}$ referee.	5.2.3.1
25.2.2	During the match, the scorer:	
25.2.2.1	records the points scored;	6.1
25.2.2.2	controls the serving order of each team and indicates any error to the referees immediately after the service hit;	12.2
25.2.2.3	is empowered to acknowledge and announce requests for player substitutions by use of the buzzer, controlling their number, and records the substitutions and time-outs, informing the 2^{nd} referee;	15.1, 15.4.1, 15.10.3c, 24.2.6, 24.2.7
25.2.2.4	notifies the referees of a request for regular game interruption that is out of order;	15.11
25.2.2.5	announces to the referees the ends of the sets, and the scoring of the 8^{th} point in the deciding set;	6.2, 15.4.1, 18.2.2
25.2.2.6	records misconduct warnings, sanctions and improper requests;	15.11.3, 16.2, 21.3
25.2.2.7	records all other events as instructed by the 2 nd referee, i.e. exceptional substitutions, recovery time, prolonged interruptions, external interference, re-designation, etc.;	15.7, 17.1.2, 17.2, 17.3, 19.4
25.2.2.8	controls the interval between sets.	18.1
25.2.3	At the end of the match, the scorer:	
25.2.3.1	records the final result;	6.3
25.2.3.2	in the case of protest, with the previous authorization of the 1 st referee, writes or permits the team/game captain to write on the score sheet a statement on the incident being protested;	5.1.2.1, 5.1.3.2, 23.2.4
25.2.3.3	signs the score sheet him/herself, before obtaining the signatures of the team captains and then the referees.	5.1.3.1, 23.3.3, 24.3.3
26	ASSISTANT SCORER	
26.1	LOCATION	22.1, D1a, D1b,
	The assistant scorer performs his/her functions seated beside the scorer at the scorer's table.	D10
26.2	RESPONSIBILITIES	19.3
	He/she records the replacements involving the Libero.	

	He/she assists with the administrative duties of the scorer's work.	
	Should the scorer become unable to continue his/her work, the assistant scorer substitutes for the scorer.	
26.2.1	Prior to the match and set, the assistant scorer:	
26.2.1.1	prepares the Libero control sheet;	
26.2.1.2	prepares the reserve score sheet.	
26.2.2	During the match, the assistant scorer:	
26.2.2.1	records the details of the Libero replacements/re-designations;	19.3.1.1, 19.4
26.2.2.2	notifies the referees of any fault of the Libero replacement, by using the buzzer;	19.3.2
26.2.2.3	starts and ends the timing of Technical Time-outs;	15.4.1
26.2.2.4	operates the manual scoreboard on the scorer's table;	
26.2.2.5	checks that the scoreboards agree;	25.2.2.1
26.2.2.6	if necessary, updates the reserve score sheet and gives it to the scorer.	25.2.1.1
26.2.3	At the end of the match, the assistant scorer:	
26.2.3.1	signs the Libero control sheet and submits it for checking;	
26.2.3.2	signs the score sheet.	
	For FIVB, World and Official Competitions which use an e-score sheet, the Assistant Scorer acts with the Scorer to announce the substitutions and identify the Libero replacements.	
27	LINE JUDGES	
27.1	LOCATION	
	If only two line judges are used, they stand at the corners of the court closest to the right hand of each referee, diagonally at 1 to 2 m from the corner.	D1a, D1b, D10
	Each one of them controls both the end line and side line on his/her side.	
	For FIVB, World and Official Competitions, it is compulsory to have four line judges.	
	They stand in the free zone at 1 to 3 m from each corner of the court, on the imaginary extension of the line that they control.	D10



27.2	DECDONICIDII ITIEC					
27.2	27.2 RESPONSIBILITIES					
27.2.1	2.1 The line judges perform their functions by using flags (40 x 40 cm), to signal:					
27.2.1.1	7.2.1.1 the ball "in" and "out" whenever the ball lands near their line(s);					
27.2.1.2	the touches of "out" balls by the team receiving the ball;	8.4, D12 (3)				
27.2.1.3	27.2.1.3 the ball touching the antenna, the served ball and the third hit of the team crossing the net outside the crossing space, etc.;					
27.2.1.4	27.2.1.4 any player (except the server) stepping outside of his/her court at the moment of the service hit;					
27.2.1.5	the foot faults of the server;	12.4.3				
27.2.1.6	27.2.1.6 any contact with the top 80 cm of the antenna on their side of the court by any player during his/her action of playing the ball or interfering with the play;					
27.2.1.7	7.2.1.7 the ball crossing the net outside the crossing space into the opponent's court or touching the antenna on his/her side of the court.					
27.2.2	27.2.2 At the 1st referee's request, a line judge must repeat his/her signal.					
28	OFFICIAL SIGNALS					
28.1	REFEREES' HAND SIGNALS	D11				
28.2	LINE JUDGES' FLAG SIGNALS	D12				






DIAGRAM 1a: COMPETITION/CONTROL AREA

Relevant Rules: 1, 1.4.5, 1.4.6, 4.2.1, 4.2.3.1, 15.4.4, 19.3.2.7, 21.3.2.1, 21.3.3.1, 23.1, 24.1, 25.1, 26.1

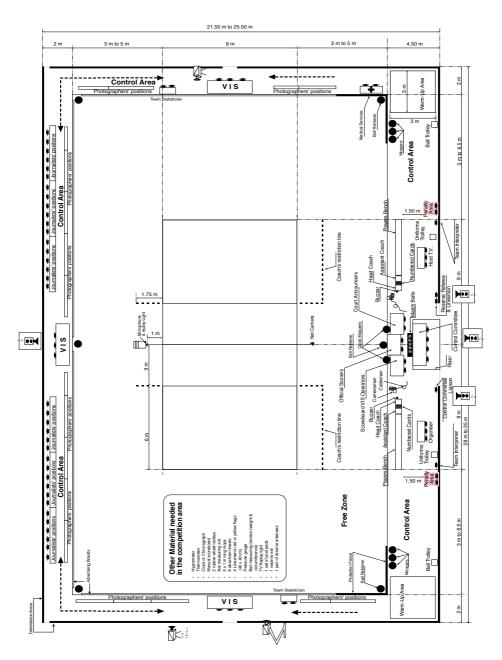


DIAGRAM 1b: THE PLAYING AREA

Relevant Rules: 1, 1.4, 1.4.2, 1.4.3, 1.4.4, 1.4.5, 1.4.6, 4.2.1, 4.2.3.1, 15.10.1, 19.3.1.4, 19.3.2.7, 21.3.2.1, 23.1, 24.1, 25.1, 26.1

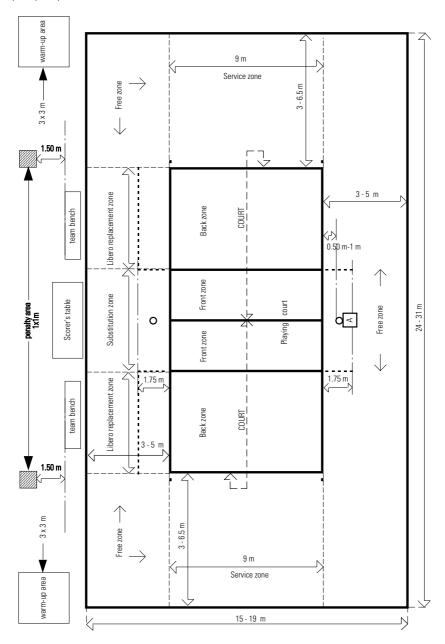




DIAGRAM 2: THE PLAYING COURT

Relevant Rules: 1.1, 1.3, 1.3.3, 1.3.4, 1.4.1, 5.2.3.4

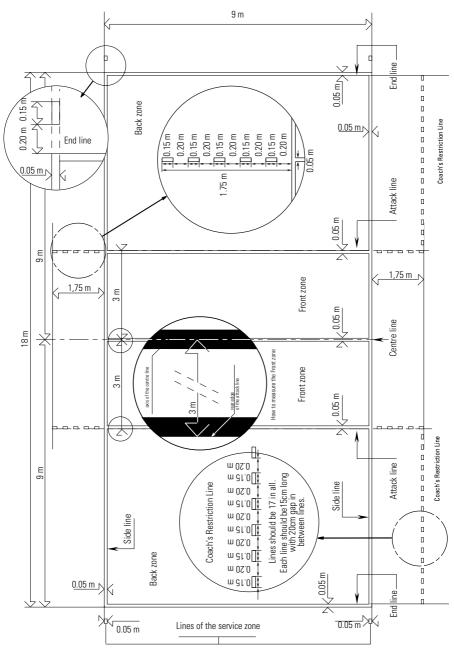


DIAGRAM 3: DESIGN OF THE NET

Relevant Rules: 2, 2.1.6, 2.2, 2.3, 2.4, 2.5.1, 11.3.1, 11.3.2, 27.2.1.6

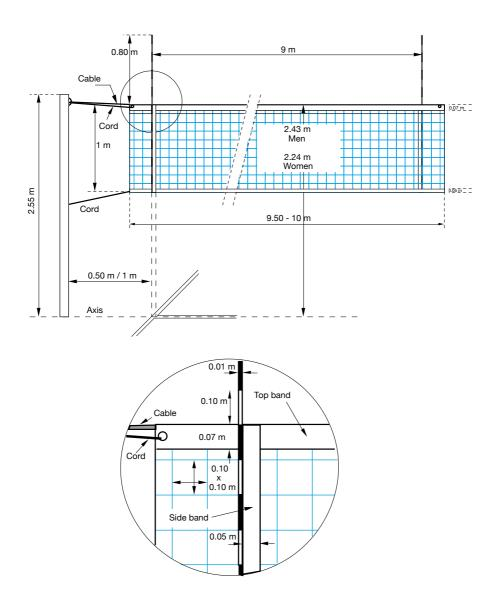


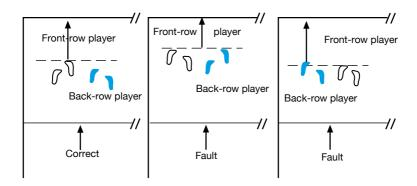


DIAGRAM 4: POSITION OF PLAYERS

Relevant Rules: 7.4, 7.4.3, 7.5, 23.3.2.3a, 24.3.2.2

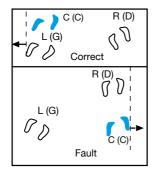
Example A:

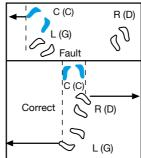
Determination of the positions between a front-row player and the corresponding back-row player



Example B:

Determination of the positions between players of the same row





C (C) = Centre player

R (D) = Right player

L (G) = Left player

DIAGRAM 5a: BALL CROSSING THE VERTICAL PLANE OF THE NET TO THE OPPONENT COURT

Relevant Rules: 2.4, 8.4.3, 8.4.4, 8.4.5, 10.1.1, 10.1.3, 24.3.2.7, 27.2.1.3, 27.2.1.7

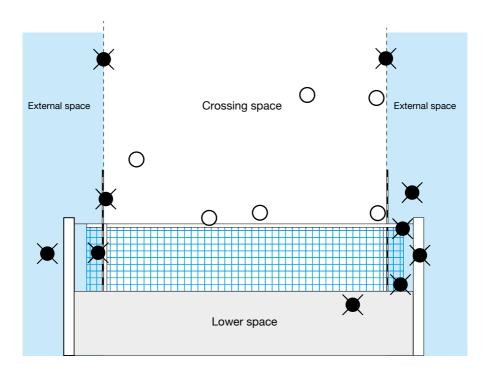






DIAGRAM 5b: BALL CROSSING THE VERTICAL PLANE OF THE NET TO THE OPPONENT FREE ZONE

Relevant Rules: 10.1.2, 10.1.2.2, 24.3.2.7

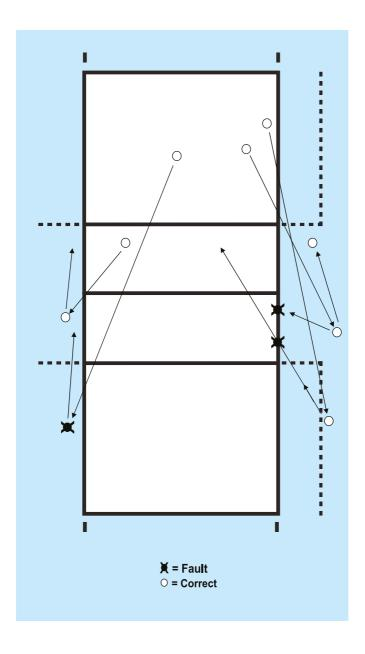


DIAGRAM 6: COLLECTIVE SCREEN

Relevant Rules: 12.5, 12.5.2, 23.3.2.3a

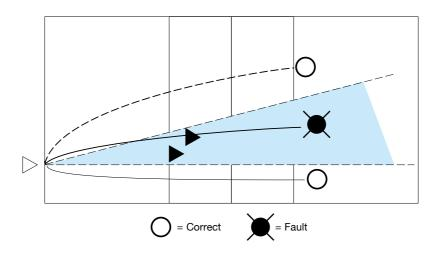


DIAGRAM 7: COMPLETED BLOCK

Relevant Rule: 14.1.3

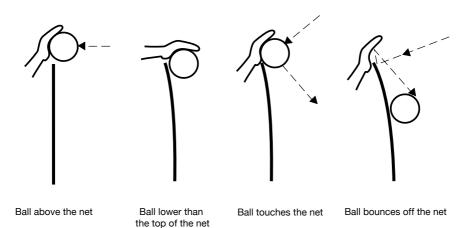
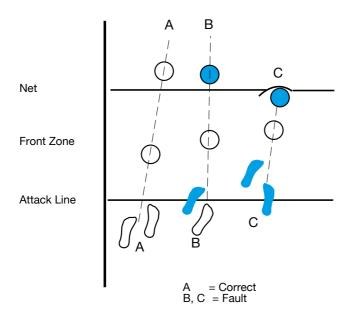




DIAGRAM 8: BACK ROW PLAYER'S ATTACK

Relevant Rules: 13.2.2, 13.2.3, 23.3.2.3d, 24.3.2.4



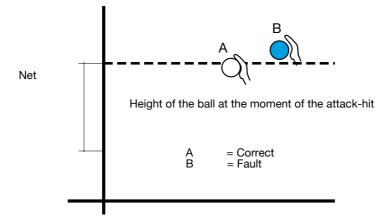


DIAGRAM 9: SANCTION SCALES AND CONSEQUENCES

Relevant Rules: 16.2, 21.3, 21.4.2

Note: The application of the yellow card is not a sanction. Sanctions are shown in the table below:

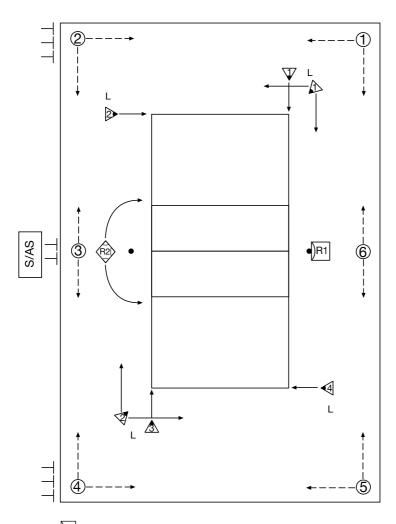
SANCTIONS SCALE AND CONSEQUENCES					
CATEGORIES	OCCURRENCE	OFFENDER	SANCTION	CARDS	CONSEQUENCE
RUDE CONDUCT	First	Any member	Penalty	Red	A point and service to the opponent
	Second	Same member	Expulsion	Red + Yellow jointly	Player leaves playing area and stays in the penalty area for the remainder of the set
	Third	Same member	Disqualification	Red + Yellow separately	Player leaves the Competition-Control Area for the remainder of the match
OFFENSIVE CONDUCT	First	Any member	Expulsion	Red + Yellow jointly	Player leaves the playing area and stays in the penalty area for the remainder of the set
	Second	Same member	Disqualification	Red + Yellow separately	Player leaves the Competition-Control Area for the remainder of the match
AGGRESSION	First	Any member	Disqualification	Red + Yellow separately	Player leaves the Competition-Control Area for the remainder of the match

DELAY WARNING SYMBOLS AND SANCTIONS						
CATEGORIES	OCCURRENCE	OFFENDER	DETERRENT or SANCTION	CARDS	CONSEQUENCE	
DELAY	First	Any member of the team	Delay Warning	Hand signal No. 25 with Yellow card	Prevention – no penalty	
	Second and subsequent	Any member of the team	Delay Penalty	Hand signal No. 25 with Red card	A point and service to the opponent	



DIAGRAM 10: LOCATION OF REFEREEING CORPS AND THEIR ASSISTANTS

Relevant Rules: 3.3, 23.1, 24.1, 25.1, 26.1, 27.1



= First Referee

R2 = Second Referee

S/AS = Scorer/Assistant Scorer

= Lines Judges (numbers 1-4 or 1-2)

(4) = Ball Retrievers (numbers 1-6)

= Floor Moppers

DIAGRAM 11: REFEREES' OFFICIAL HAND SIGNALS

Legend:

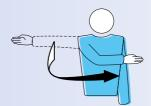
Referee(s) who must show the signal according to their regular responsibilities

(F)(S) Referee(s) who show the signal in special situations

1 AUTHORISATION TO SERVE

Relevant Rules: 12.3, 22.2.1.1

Move the hand to indicate direction of service





2 TEAM TO SERVE

Relevant Rules: 22.2.3.1, 22.2.3.2, 22.2.3.4

Extend the arm to the side of team that will serve





3 CHANGE OF COURTS

Relevant Rule: 18.2

Raise the forearms front and back and twist them around the body

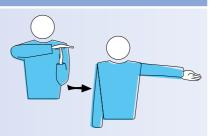




4 TIME-OUT

Relevant Rule: 15.4.1

Place the palm of one hand over the fingers of the other, held vertically (forming a T) and then indicate the requesting team





5 SUBSTITUTION

Relevant Rules: 15.5.1, 15.5.2, 15.8

Circular motion of the forearms around each other





6a MISCONDUCT WARNING

Relevant Rule: 21.1, 21.6

Show a yellow card for warning



6 MISCONDUCT PENALTY

Relevant Rules: 21.3.1, 21.6, 23.3.2.2

Show a red card for penalty



7 EXPULSION

Relevant Rules: 21.3.2, 21.6, 23.3.2.2

Show both cards jointly for expulsion



8 DISQUALIFICATION

Relevant Rules: 21.3.3, 21.6, 23.3.2.2

Show red and yellow cards separately for disqualification



•

9 END OF SET (OR MATCH)

Relevant Rules: 6.2, 6.3

Cross the forearms in front of the chest, hands open



6 S

10 BALL NOT TOSSED OR RELEASED AT THE SERVICE HIT

Relevant Rule: 12.4.1

Lift the extended arm, the palm of the hand facing upwards



•

11 DELAY IN SERVICE

Relevant Rule: 12.4.4

Raise eight fingers, spread open







12 BLOCKING FAULT OR SCREENING

Relevant Rules: 12.5, 12.6.2.3, 14.6.3, 19.3.1.3, 23.3.2.3a, g, 24.3.2.4

Raise both arms vertically, palms forward





13 POSITIONAL OR ROTATIONAL FAULT

Relevant Rules: 7.5, 7.7, 23.3.2.3a, 24.3.2.2

Make a circular motion with the forefinger





14 BALL "IN"

Relevant Rule: 8.3

Point the arm and fingers toward the floor





15 BALL "OUT"

Relevant Rules: 8.4.1, 8.4.2, 8.4.3, 8.4.4, 24.3.2.5, 24.3.2.7

Raise the forearms vertically, hands open, palms towards the body





16 CATCH

Relevant Rules: 9.2.2, 9.3.3, 23.3.2.3b

Slowly lift the forearm, palm of the hand facing upwards



0

17 DOUBLE CONTACT

Relevant Rules: 9.3.4, 23.3.2.3b

Raise two fingers, spread open





18 FOUR HITS

Relevant Rules: 9.3.1, 23.3.2.3b

Raise four fingers, spread open





19 NET TOUCHED BY PLAYER - SERVED BALL FAILS TO PASS TO THE OPPONENT THROUGH CROSSING SPACE

Relevant Rules: 11.4.4, 12.6.2.1

Indicate the relevant side of the net with the corresponding hand



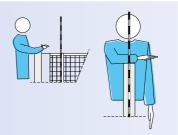




20 REACHING BEYOND THE NET

Relevant Rules: 11.4.1, 13.3.1, 14.3, 14.6.1, 23.3.2.3c

Place a hand above the net, palm facing downwards





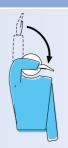
21 ATTACK HIT FAULT

Relevant Rules:

- by a back-row player, by a libero or on the opponent's service: 13.3.3, 13.3.4, 13.3.5, 23.3.2.3d, e, 24.3.2.4
- on an overhand finger pass by the libero in his/her front zone or its extension: 13.3.6

Make a downward motion with the forearm, hand open





22 PENETRATION INTO THE OPPONENT COURT

BALL CROSSING THE LOWER SPACE OR

THE SERVER TOUCHES THE COURT (END LINE) OR
THE PLAYER STEPS OUTSIDE HIS/HER COURT AT THE MOMENT OF THE SERVICE HIT

Relevant Rules: 8.4.5, 11.2.2, 12.4.3, 23.3.2.3a, f, 24.3.2.1

Point to the center line or to the relevant line





23 DOUBLE FAULT AND REPLAY

Relevant Rules: 6.1.2.2, 17.2, 22.2.3.4

Raise both thumbs vertically





24 BALL TOUCHED

Relevant Rules: 23.3.2.3b, 24.2.2

Brush with the palm of one hand the fingers of the other, held vertically





25 DELAY WARNING/DELAY PENALTY

Relevant Rules: 15.11.3, 16.2.2, 16.2.3, 23.3.2.2

Cover the wrist with a yellow card (warning) and with a red card (penalty)









DIAGRAM 12: LINE JUDGES' OFFICIAL FLAG SIGNALS

1 BALL "IN"

Relevant Rule: 8.3, 27.2.1.1

Point down with flag



0

2 RALL "OLIT"

Relevant Rules: 8.4.1, 27.2.1.1

Raise flag vertically





3 BALL TOUCHED

Relevant Rule: 27.2.1.2

Raise flag and touch the top with the palm of the free hand





4 CROSSING SPACE FAULTS, BALL TOUCHED AN OUTSIDE OBJECT, OR FOOT FAULT BY ANY PLAYER DURING SERVICE

Relevant Rules: 8.4.2, 8.4.3, 8.4.4, 12.4.3, 27.2.1.3, 27.2.1.4, 27.2.1.6, 27.2.1.7

Wave flag over the head and point to the antenna or the respective line






5 JUDGEMENT IMPOSSIBLE

Raise and cross both arms and hands in front of the chest



0





COMPETITION/CONTROL AREA

The Competition/Control Area is a corridor around the playing court and free zone, which includes all spaces up to the outer barriers or delimitation fence. See diagram/fig 1a.

ZONES

These are sections within the playing area (i.e. playing court and free zone) as defined for a specific purpose (or with special restrictions) within the rule text. These include: Front Zone, Service Zone, Substitution Zone, Free Zone, Back Zone, and Libero Replacement Zone.

ARFAS

These are sections of the floor OUTSIDE the free zone, identified by the rules as having a specific function. These include: warm-up area and penalty area.

LOWER SPACE

This is the space defined at its upper part by the bottom of the net and the cord joining it to the posts, at the sides by the posts, and the bottom by the playing surface.

CROSSING SPACE

The crossing space is defined by:

- The horizontal band at the top of the net
- The antennae and their extension
- The ceiling

The ball must cross to the opponent's COURT through the crossing space.

EXTERNAL SPACE

The external space is in the vertical plane of the net outside of the crossing and lower spaces.

SUBSTITUTION ZONE

This is the part of the free zone through which substitutions are carried out.

UNLESS BY AGREEMENT OF FIVE

This statement recognizes that while there are regulations on the standards and specification of equipment and facilities, there are occasions when special arrangements can be made by FIVB in order to promote the game of Volleyball or to test new conditions.

FIVB STANDARDS

The technical specifications or limits as defined by FIVB to the manufacturers of equipment.

PENALTY AREA

In each half of the competition/control area, there is a Penalty Area located behind the prolongation of the end line, outside the free zone, which should be placed a minimum of 1.5 metres behind the rear edge of the bench.

79



FAUIT

- a) A playing action contrary to the rules.
- b) A rule violation other than a playing action.

DRIBBLING

Dribbling means bouncing the ball (usually as a preparation to tossing and serving). Other preparatory actions could include (amongst others) moving the ball from hand to hand.

TECHNICAL TIME-OUT

This special mandatory time-out is, in addition to time-outs, to allow the promotion of Volleyball, analysis of the play and to allow additional commercial opportunities. Technical Time-Outs are mandatory for FIVB, World and Official competitions.

BALL RETRIEVERS

These are personnel whose job it is to maintain the flow of the game by rolling the ball to the server between rallies.

RALLY POINT

This is the system of scoring a point whenever a rally is won.

INTFRVAI

The time between sets. The change of courts in the 5th (deciding) set is not to be regarded as an interval.

RF-DESIGNATION

This is the act by which a Libero, who cannot continue or is declared by the team "unable to play", has his/her role taken by any other player (except the regular replacement player) not on the court at the moment of the re-designation.

REPLACEMENT

This is the act by which a regular player leaves the court and either Libero (if more than one) takes his/her place. This can even include Libero for Libero exchanges. The regular player can then replace either Libero. There must be a completed rally between replacements involving any Libero.

INTERFERING

Any action which will create an advantage against the opponent team or any action which prevents an opponent from playing the ball.

O-2his

An FIVB official form which registers players and team officials. It should be presented during the Preliminary Inquiry.

OUTSIDE OBJECT

An object or a person which while outside the playing court or close to the limit of the free playing space provides an obstruction to the flight of the ball. For example: overhead lights, the referee's chair, TV equipment, scorer's table, and net posts. Outside objects do not include the antennae since they are considered as the part of the net.

SUBSTITUTION

This is the act by which one regular player leaves the court and another regular player takes his/ her place.

INDEX Α Fair play 45 Actions involving the Libero...... 41 Application of misconduct sanctions....... 47 First Referee 50 - Authority...... 50 Authorization of the service 31 - Location 50 Ball "out" 26, 72, 76 Block 33 65 Injury/Illness......39 Blocking within the opponent's space....... 34 Intervals and change of courts...... 40 C Change of courts 40, 69 Change of equipment 18 Line iudaes...... 55. 76-77 Line judges' flag signals...... 56, 76-77 - Location 55 - Responsibilities 56 Contact with the net 30 Designation of the Libero 41 Misconduct and its sanctions...... 45 Misconduct before and between sets 47 Misconduct leading to sanctions...... 46 E Equipment 18, 41 Net and posts......14 Number of regular game interruptions 35

81



0
Official signals 56, 69-75, 76-77
Official warm-up session
P
Player's faults at the net 30
Playing area 12, 59
Playing surface 12
Playing the ball
Positions24
Positional fault
Posts
Prolonged interruptions
3
R
Reaching beyond the net
Refereeing corps
- Procedures
- Responsibilities
Referees' hand signals 56, 69-75
Request for regular game interruptions 35
Requirements of conduct
Restrictions of the attack hit
Rotation
Rotational fault
S
Sanction cards
Sanction cards
Sanction cards 47, 67, 70, 71 Sanction scales 46, 67 Scorer 53
Sanction cards 47, 67, 70, 71 Sanction scales 46, 67 Scorer 53 Location 53
Sanction cards 47, 67, 70, 71 Sanction scales 46, 67 Scorer 53 - Location 53 - Responsibilities 53
Sanction cards 47, 67, 70, 71 Sanction scales 46, 67 Scorer 53 Location 53 Responsibilities 53 Screening 31, 72
Sanction cards 47, 67, 70, 71 Sanction scales 46, 67 Scorer 53 - Location 53 - Responsibilities 53 Screening 31, 72 Second Referee 52
Sanction cards 47, 67, 70, 71 Sanction scales 46, 67 Scorer 53 Location 53 Responsibilities 53 Screening 31, 72
Sanction cards 47, 67, 70, 71 Sanction scales 46, 67 Scorer 53 - Location 53 - Responsibilities 53 Screening 31, 72 Second Referee 52 - Authority 52 - Location 52
Sanction cards 47, 67, 70, 71 Sanction scales 46, 67 Scorer 53 - Location 53 - Responsibilities 53 Screening 31, 72 Second Referee 52 - Authority 52
Sanction cards 47, 67, 70, 71 Sanction scales 46, 67 Scorer 53 - Location 53 - Responsibilities 53 Screening 31, 72 Second Referee 52 - Authority 52 - Location 52
Sanction cards 47, 67, 70, 71 Sanction scales 46, 67 Scorer 53 - Location 53 - Responsibilities 53 Screening 31, 72 Second Referee 52 - Authority 52 - Location 52 - Responsibilities 53
Sanction cards 47, 67, 70, 71 Sanction scales 46, 67 Scorer 53 - Location 53 - Responsibilities 53 Screening 31, 72 Second Referee 52 - Authority 52 - Location 52 - Responsibilities 53 Service 30 Service order 31
Sanction cards 47, 67, 70, 71 Sanction scales 46, 67 Scorer 53 - Location 53 - Responsibilities 53 Screening 31, 72 Second Referee 52 - Authority 52 - Location 52 - Responsibilities 53 Service 30 Service order 31 Sequence of regular game interruptions 35
Sanction cards 47, 67, 70, 71 Sanction scales 46, 67 Scorer 53 - Location 53 - Responsibilities 53 Screening 31, 72 Second Referee 52 - Authority 52 - Location 52 - Responsibilities 53 Service 30 Service order 31 Sequence of regular game interruptions 35 Serving faults and positional faults 32
Sanction cards 47, 67, 70, 71 Sanction scales 46, 67 Scorer 53 - Location 53 - Responsibilities 53 Screening 31, 72 Second Referee 52 - Authority 52 - Location 52 - Responsibilities 53 Service 30 Service order 31 Sequence of regular game interruptions 35 Serving faults and positional faults 32 Side bands 15
Sanction cards 47, 67, 70, 71 Sanction scales 46, 67 Scorer 53 - Location 53 - Responsibilities 53 Screening 31, 72 Second Referee 52 - Authority 52 - Location 52 - Responsibilities 53 Service 30 Service order 31 Sequence of regular game interruptions 35 Serving faults and positional faults 32 Side bands 15 Sportsmanlike conduct 45
Sanction cards 47, 67, 70, 71 Sanction scales 46, 67 Scorer 53 Location 53 Responsibilities 53 Screening 31, 72 Second Referee 52 Authority 52 Location 52 Responsibilities 53 Service 30 Service order 31 Sequence of regular game interruptions 35 Serving faults and positional faults 32 Side bands 15 Sportsmanlike conduct 45 Standards 16
Sanction cards 47, 67, 70, 71 Sanction scales 46, 67 Scorer 53 - Location 53 - Responsibilities 53 Screening 31, 72 Second Referee 52 - Authority 52 - Location 52 - Responsibilities 53 Service 30 Service order 31 Sequence of regular game interruptions 35 Serving faults and positional faults 32 Side bands 15 Sportsmanlike conduct 45 Standards 16 States of play 26
Sanction cards 47, 67, 70, 71 Sanction scales 46, 67 Scorer 53 Location 53 Responsibilities 53 Screening 31, 72 Second Referee 52 Authority 52 Location 52 Responsibilities 53 Service 30 Service order 31 Sequence of regular game interruptions 35 Serving faults and positional faults 32 Side bands 15 Sportsmanlike conduct 45 Standards 16 States of play 26 Structure 15
Sanction cards 47, 67, 70, 71 Sanction scales 46, 67 Scorer 53 - Location 53 - Responsibilities 53 Screening 31, 72 Second Referee 52 - Authority 52 - Location 52 - Responsibilities 53 Service 30 Service order 31 Sequence of regular game interruptions 35 Serving faults and positional faults 32 Side bands 15 Sportsmanlike conduct 45 Standards 16 States of play 26 Structure 15 Structure of play 22
Sanction cards 47, 67, 70, 71 Sanction scales 46, 67 Scorer 53 Location 53 Responsibilities 53 Screening 31, 72 Second Referee 52 Authority 52 Location 52 Responsibilities 53 Service 30 Service order 31 Sequence of regular game interruptions 35 Serving faults and positional faults 32 Side bands 15 Sportsmanlike conduct 45 Standards 16 States of play 26 Structure 15 Structure of play 22 Substitution 36
Sanction cards 47, 67, 70, 71 Sanction scales 46, 67 Scorer 53 - Location 53 - Responsibilities 53 Screening 31, 72 Second Referee 52 - Authority 52 - Location 52 - Responsibilities 53 Service 30 Service order 31 Sequence of regular game interruptions 35 Serving faults and positional faults 32 Side bands 15 Sportsmanlike conduct 45 Standards 16 States of play 26 Structure 15 Structure of play 22

T	
Teams	. 17
Team composition	. 17
Team leaders	19
Team hits	, 34
Team starting line-up	23
Temperature	. 14
The Libero Player	. 41
The toss	
Time-out and Technical Time-out	
To score a point	. 21
To score a point, win a set and the match	
To win a set	
To win the match	
Types of delays	38
U Uniformity of balls	16
Z Zones and areas	13



МЕМО	
INEINIO	



МЕМО	
INEMO	



fivb.org